

#### Therapeutic drug monitoring in patients with infective endocarditis treated with amoxicillin plus ceftriaxone

Nassim Boutouchent, Fabien Lamoureux, Manuel Etienne, Julien Wils, Sandrine Dahyot, Kévin Alexandre, Isabelle Gueit

#### ► To cite this version:


Nassim Boutouchent, Fabien Lamoureux, Manuel Etienne, Julien Wils, Sandrine Dahyot, et al.. Therapeutic drug monitoring in patients with infective endocarditis treated with amoxicillin plus ceftriaxone. 33rd European Congress of Clinical Microbiology & Infectious Diseases (ECCMID), Apr 2023, Copenhagen, Denmark. 23, 2019. hal-04184240

#### HAL Id: hal-04184240 https://normandie-univ.hal.science/hal-04184240v1

Submitted on 21 Aug 2023

**HAL** is a multi-disciplinary open access archive for the deposit and dissemination of scientific research documents, whether they are published or not. The documents may come from teaching and research institutions in France or abroad, or from public or private research centers. L'archive ouverte pluridisciplinaire **HAL**, est destinée au dépôt et à la diffusion de documents scientifiques de niveau recherche, publiés ou non, émanant des établissements d'enseignement et de recherche français ou étrangers, des laboratoires publics ou privés.







# Therapeutic drug monitoring in patients with infective endocarditis treated with amoxicillin plus ceftriaxone

## Nassim BOUTOUCHENT<sup>\*1</sup>, Fabien LAMOUREUX<sup>2</sup>, Manuel ETIENNE<sup>3</sup>, Julien WILS<sup>2</sup>, Sandrine DAHYOT<sup>4</sup>, Kevin ALEXANDRE<sup>3</sup>, Isabelle GUEIT<sup>5</sup>

<sup>1</sup>CHU Rouen, Department of Microbiology, F-76000 Rouen, France; <sup>2</sup>CHU Rouen, Department of Pharmacology, Toxicology and Pharmacogenetic, F-76000 Rouen, France; <sup>3</sup>Univ Rouen Normandie, Inserm UMR 1311 DYNAMICURE, CHU Rouen, Department of Infectious Diseases, F-76000 Rouen, France; <sup>4</sup>Univ Rouen Normandie, Inserm UMR 1311 DYNAMICURE, CHU Rouen, Department of Microbiology, F-76000 Rouen, France; <sup>5</sup>CHU Rouen, Department of Infectious Diseases, F-76000 Rouen, Department of Infectious Diseases, F-76000 Rouen, Prance; <sup>5</sup>CHU Rouen, Department of Infectious Diseases, F-76000 Rouen, France; <sup>5</sup>CHU Rouen, Department of Infectious Diseases, F-76000 Rouen, France; <sup>5</sup>CHU Rouen, Department of Infectious Diseases, F-76000 Rouen, France; <sup>5</sup>CHU Rouen, Department of Infectious Diseases, F-76000 Rouen, France; <sup>5</sup>CHU Rouen, Department of Infectious Diseases, F-76000 Rouen, France; <sup>5</sup>CHU Rouen, Department of Infectious Diseases, F-76000 Rouen, France; <sup>5</sup>CHU Rouen, Department of Infectious Diseases, F-76000 Rouen, France; <sup>5</sup>CHU Rouen, Department of Infectious Diseases, F-76000 Rouen, France; <sup>5</sup>CHU Rouen, Department of Infectious Diseases, F-76000 Rouen, France; <sup>5</sup>CHU Rouen, Department of Infectious Diseases, F-76000 Rouen, France; <sup>5</sup>CHU Rouen, Department of Infectious Diseases, F-76000 Rouen, France; <sup>5</sup>CHU Rouen, Department of Infectious Diseases, F-76000 Rouen, France; <sup>5</sup>CHU Rouen, Department of Infectious Diseases, F-76000 Rouen, France; <sup>5</sup>CHU Rouen, Department of Infectious Diseases, F-76000 Rouen, France; <sup>5</sup>CHU Rouen, Department of Infectious Diseases, F-76000 Rouen, France; <sup>5</sup>CHU Rouen, Department of Infectious Diseases, F-76000 Rouen, France; <sup>5</sup>CHU Rouen, Prance; <sup>5</sup>CHU Rouen, Prance

\*Corresponding author: e-mail address: <a href="mailto:nassim.boutouchent@chu-rouen.fr">nassim.boutouchent@chu-rouen.fr</a>

# Introduction

The current European guidelines for managing *Enterococcus faecalis* infective endocarditis (EFIE) do not mention dosage adjustment of AMOXICILLIN (AMX) plus CEFTRIAXONE (CRO) to creatinine clearance (CrCl). In addition, these guidelines recommend dosage regimen at AMX: 200mg/kg/day i.v. in 4-6 doses plus CRO: 4g/day i.v or i.m in 2 doses. However, high-doses of beta-lactams could have renal and/or neurological toxicity. Moreover, the minimal trough concentrations (CO) of AMX and CRO associated with bactericidal synergy activity against *E. faecalis* are not known for treating patients

# Objective

## We aimed to assess the clinical efficacy and toxicity according to the first CO of AMX and CRO in patients treated for EFIE.


# **Patients & Methods**

## Outcomes

- Primary outcome: 30-days all causes mortality.
- Secondary outcomes: Acute kidney injury (AKI); duration of bacteremia and 1-year all causes mortality.

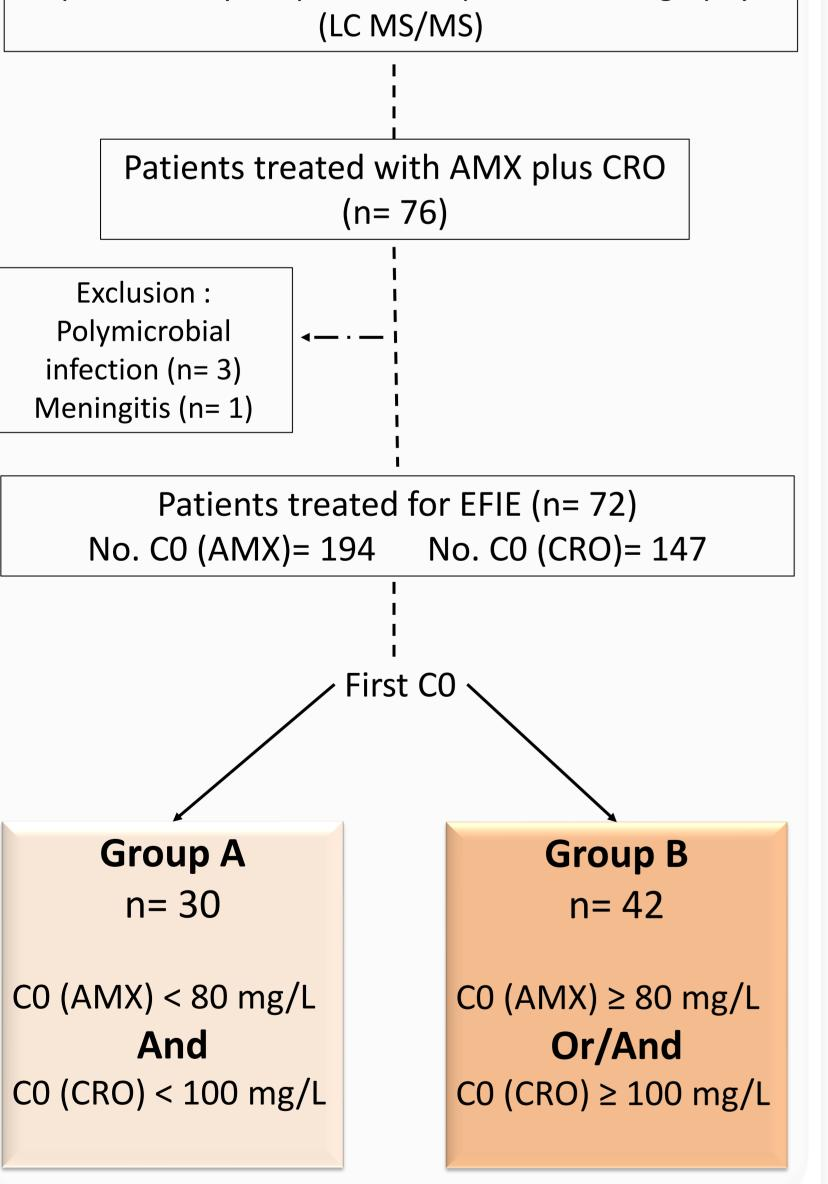
# Definitions

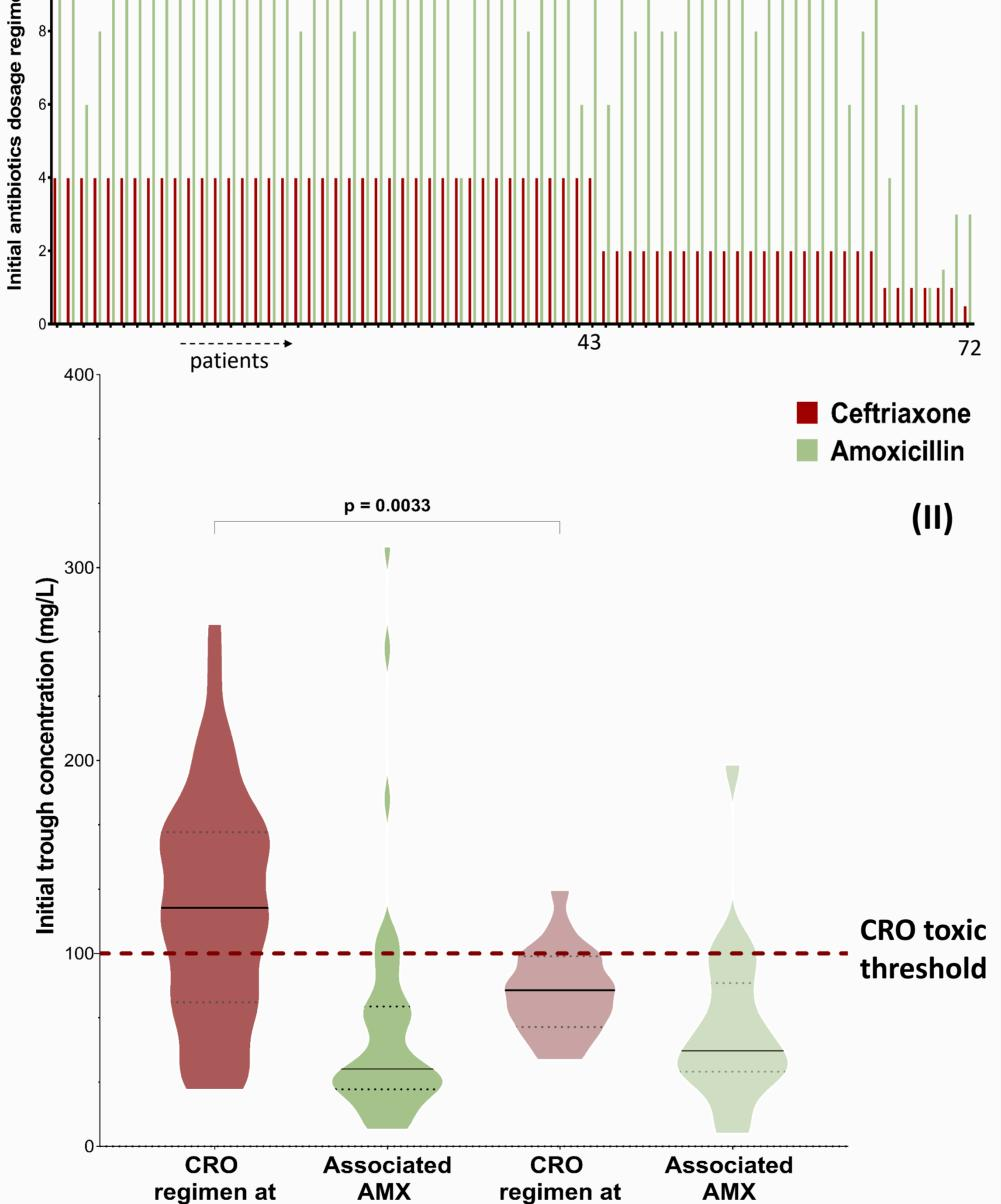
- AMX and CRO toxic thresholds were respectively defined as 80 mg/L and 100 mg/L according to French guidelines<sup>1</sup>.
- AKI was defined as a sudden increase ( $\leq$  48h) in serum creatinine of  $\geq$  26.5  $\mu$ M or an increase of  $\geq$  50% over baseline creatinine (KDIGO).



# **Data collection**

- Five-years (2016 2021) retrospective analysis of therapeutic drug monitoring (TDM) data from patients who were treated for EFIE with AMX + CRO.
- Biological and clinical data were collected using laboratory software and medical records.
- Two groups were compared according to the occurrence of an initial antibiotic overdose: Group A: No-overdose; Group B: Overdose.





	n= 30		n= 42		
Male	21	70	32	80	P > 0.5
Mean of age (years)	77.1	6.7	79.8	8.5	p < 0.5
Mean of Charlson Comorbidity Index	4.2	1	4.6	1	p > 0.5
Chronic kidney diseases	15	50%	32	76%	p < 0.5
Haemodialysis	3	10%	0	0%	p > 0.5
Diabetes	13	43%	12	28.5%	p > 0.5
Mean of IMC (Kg/m <sup>2</sup> )	28.5	6	27	4.7	p > 0.5
CRO dosage regimen (2g/12h)	17	56%	26	62%	p > 0.5
<b>Device therapy</b> (TAVI, Prosthetic valve and cardiac implantable electronic device)	22	73%	29	69%	p > 0.5
Surgery	6	20	5	12%	p > 0.5
IE complications	6	20%	14	33%	p > 0.5
Septic shock	5	83%	3	21%	ND*
Systemic emboli	0	0%	4	28.5%	ND
Heart failure	6	100%	7	50%	ND
Baseline of eGFR (mL/min/1,73m <sup>2</sup> )	69.1	36	45.1	21.6	p < 0.01
Baseline of creatinine (mg/L)	135	116.7	177	124.6	p < 0.01
30-days mortality	1	0.3%	1	0.23%	p > 0.5
AKI under treatment**	5	17%	22	55%	p < 0.01
Mean days of bacteremia (days)	3.7	2.2	3.5	2.6	p > 0.5
1-year mortality	4	13%	10	24%	p > 0.5

2g/12h

Fig 2. (I) Initial AMX and CRO dosage regimen of 72 patients treated for EFIE. (II) Initial CO of AMX and CRO according to antibiotics dosage regimen.

1q/12h

Table 1. Clinical and biological characteristics and outcomes of 72 patients treated for EFIE according to antibiotics CO.

\*ND: Not Done; \*\*Hemodialyzed patients were not included in the statistical analysis.

## **IV- Conclusion**

The European guidelines for managing patients treated for EFIE do not provide antibiotics dosage adjustment to weight (for CRO) or to creatinine clearance (for AMX and CRO). Nevertheless, overdose appears to be frequent and associated with the occurrence of adverse events such as AKI. TDM of patients treated for EFIE seems to be important and could allow to define a plasma CO targets of these two antibiotics.

### Reference

<sup>1</sup>Guilhaumou R, Benaboud S, Bennis Y, et al. Optimization of the treatment with beta-lactam antibiotics in critically ill patients—guidelines from the French Society of Pharmacology and Therapeutics (Société Française de Pharmacologie et Thérapeutique—SFPT) and the French Society of Anaesthesia and Intensive Care Medicine (Société Française d'Anesthésie et Réanimation—SFAR). *Crit Care*. 2019;23(1):104. doi:10.1186/s13054-019-2378-9

# **33rd ECCMID** EUROPEAN CONGRESS OF CLINICAL MICROBIOLOGY AND INFECTIOUS DISEASES

**Copenhagen, Denmark** 15–18 April 2023