

Fluid circulations and iron oxides associated on cataclastic deformation Bands in porous sandstones, Bassin du Sud-Est, Provence, France: new insights from rare earth elements geochemistry

Jessica Bonhoure, Pourret Olivier, Saillet Elodie, Sophie Debaecker, Cécile

Fedou

▶ To cite this version:

Jessica Bonhoure, Pourret Olivier, Saillet Elodie, Sophie Debaecker, Cécile Fedou. Fluid circulations and iron oxides associated on cataclastic deformation Bands in porous sandstones, Bassin du Sud-Est, Provence, France: new insights from rare earth elements geochemistry. Goldshmidt Conference, Aug 2015, Prague (CZ), Czech Republic. hal-04170325

HAL Id: hal-04170325 https://normandie-univ.hal.science/hal-04170325

Submitted on 25 Jul 2023 $\,$

HAL is a multi-disciplinary open access archive for the deposit and dissemination of scientific research documents, whether they are published or not. The documents may come from teaching and research institutions in France or abroad, or from public or private research centers. L'archive ouverte pluridisciplinaire **HAL**, est destinée au dépôt et à la diffusion de documents scientifiques de niveau recherche, publiés ou non, émanant des établissements d'enseignement et de recherche français ou étrangers, des laboratoires publics ou privés.



Fluid circulations and iron oxides associated on cataclastic deformation Bands in porous sandstones, Bassin du Sud-Est, Provence, France: new insights from rare earth elements geochemistry

BONHOURE Jessica¹, POURRET Olivier¹, SAILLET Elodie¹, DEBAECKER Sophie¹, FEDOU Cécile¹

(1) HydrISE, Institut Polytechnique LaSalle Beauvais, 19 rue Pierre Waguet, BP 30313, F-60026 Beauvais Cedex

Present day mining exploration readdresses the old problem about the control of cataclastic deformation bands (CDBs) on fluid flow, which is still debated in petroleum research. CDBs are common structures in porous sandstones [1]. These structures are tabular zones of finite width that have experienced grain rotation, crushing, cataclasis or cementation and they correspond to the localization of strain in porous rocks.

Field and laboratory measurements exhibit evidence of porosity reduction in the CDBs (ratio of ½ to ¼ of the host rock porosity) and that the CDBs permeability is significantly reduced by one to six orders of magnitude relative to the host rock [2].

In fluid saturated rocks, CDBs seem to behave like transient barriers, whereas in unsaturated rocks, their effect on fluid flow is not clear. In the vadose zone, a barrier effect was observed for paleofluids [3] whereas laboratory tests suggest that CDBs could be capillarity conduits [4]. In this work, we try to further understand and find field, mineralogical and geochemical evidences for CDBs behavior.

For that, we examine the spatial distribution of oxidation fronts and CDBs in the porous sandstones of Bedoin (SE France) to discuss interaction between fluid flow and CDBs in the vadose zone.

1. Location study

5° 6° 7°

4. Geochemical evidences of weathering

UP 2012.10.102

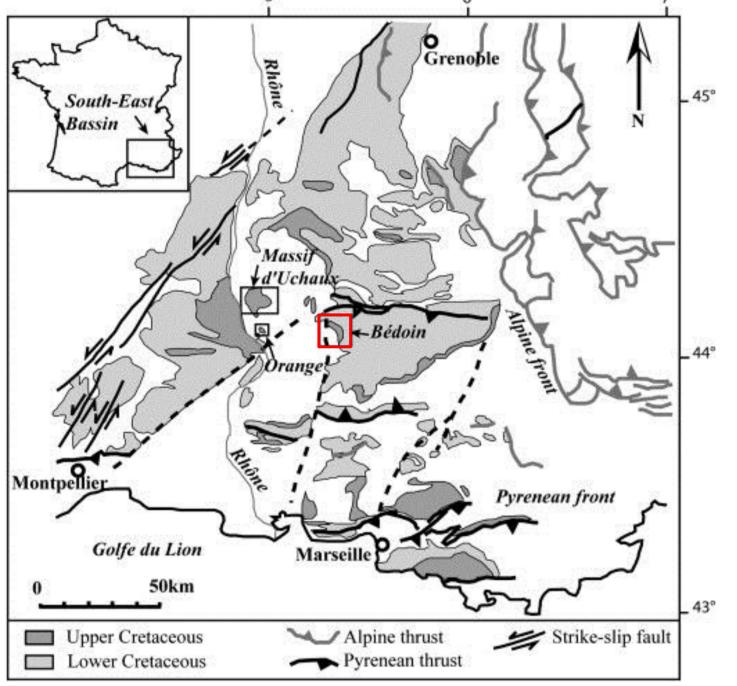


Fig. 1. Simplified geological and structural map of the study area in the Bassin du Sud-Est, Provence, Southeast France [5].

2. Site description



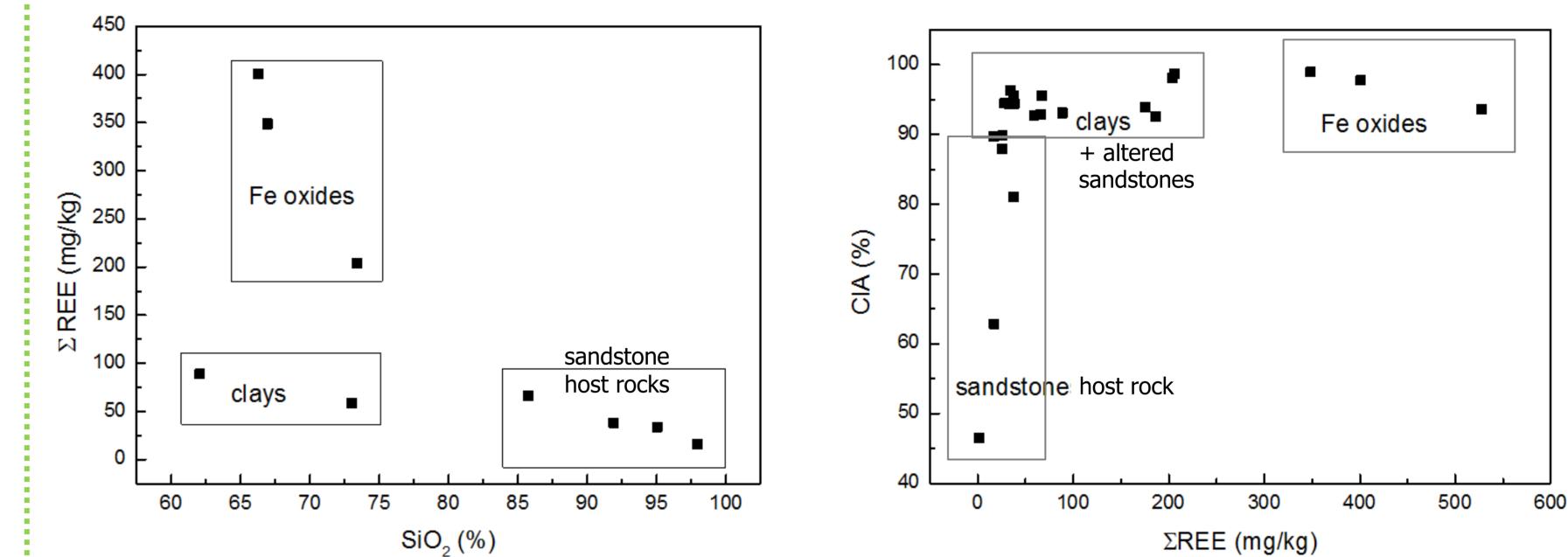


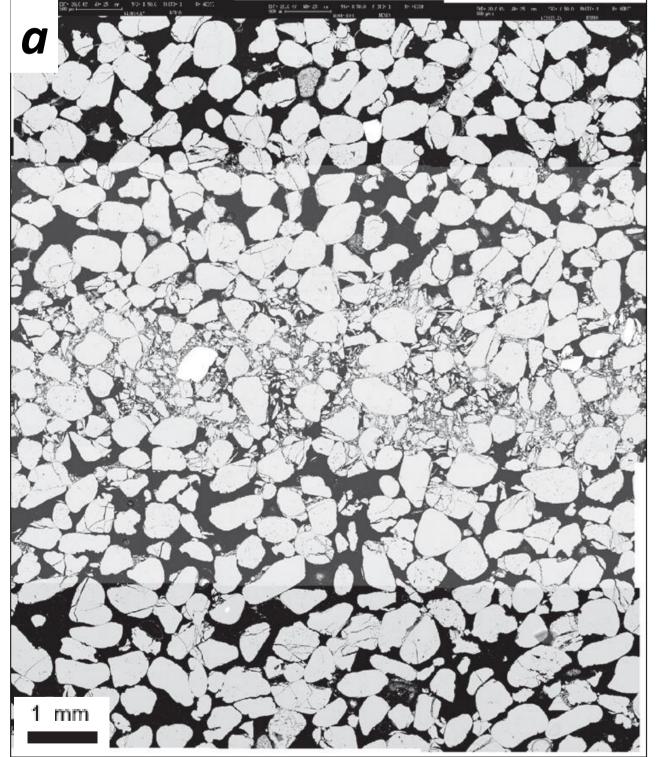
Fig. 4. ΣREE vs. SiO₂ and CIA vs. ΣREE . The Chemical Index of Alteration (CIA, [6]) higher than 90% indicates a strong alteration of the sample.

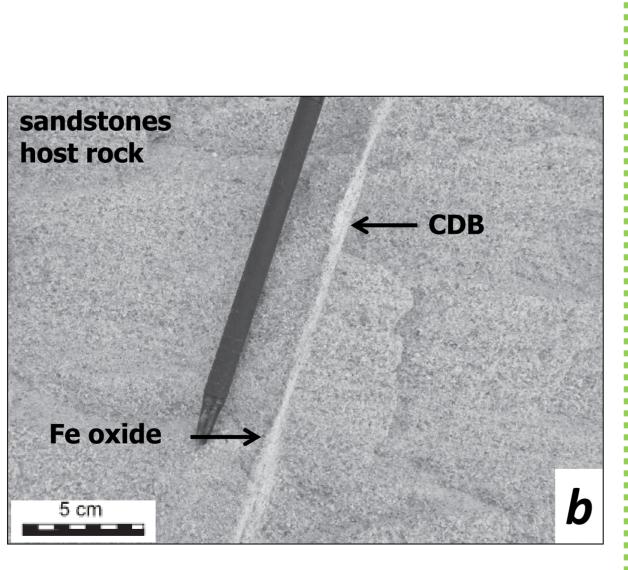
Sandstones host rocks are less altered, they have high SiO_2 and low REE contents. In contrast, the clays and altered sandstones are strongly altered and show low SiO_2 and REE contents. Fe oxides concentrate the REE and seem associated with weathered material.

5. Rare Earth Elements proxy of elemental mobility

Fig. 2. Field view of large cataclastic deformation band (CDB) cluster with slip surfaces in sands from the Bédoin site. The total thickness of the deformed zone has an average of 70 cm [5].

3. Deformation Bands characterization





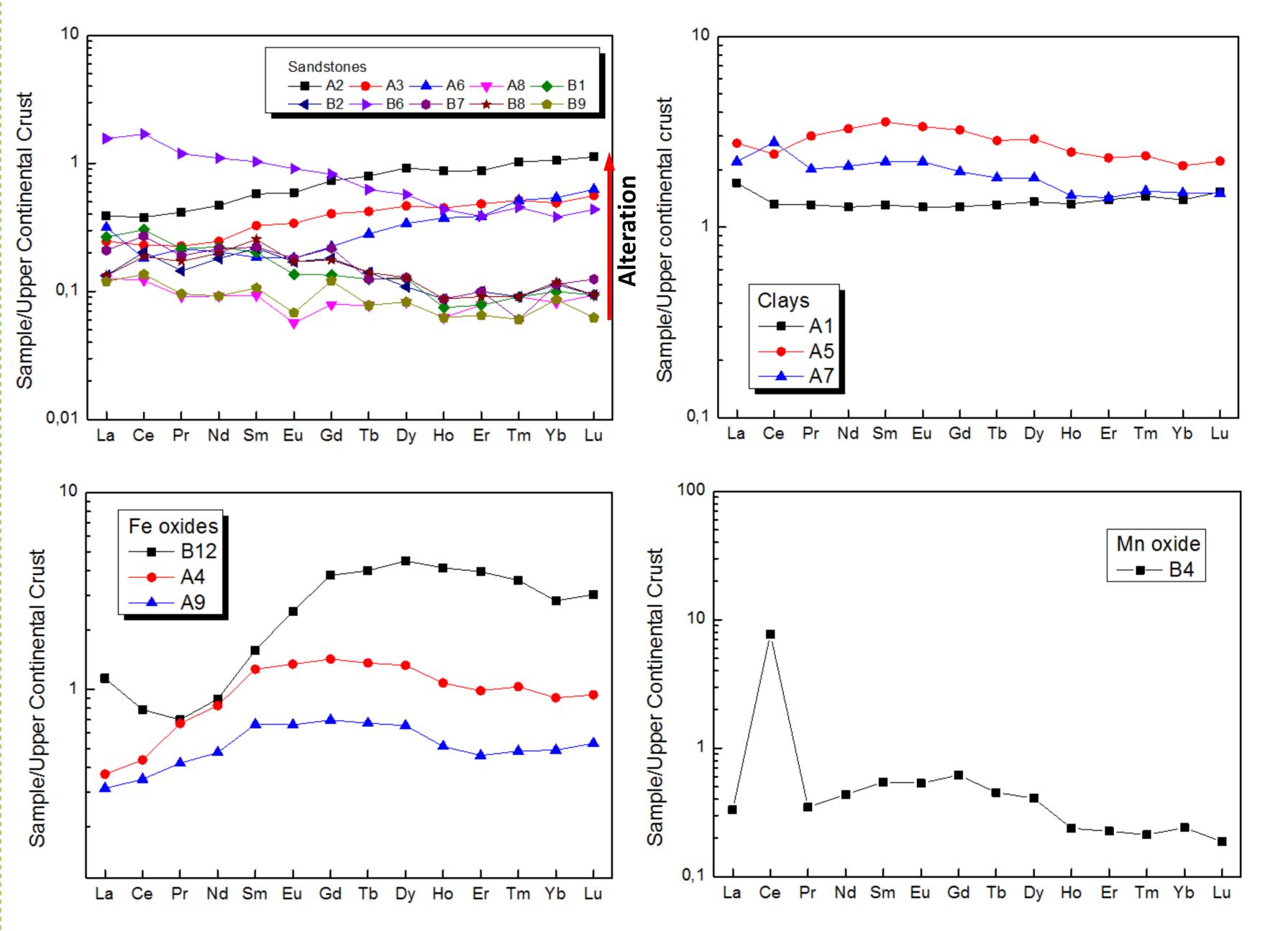


Fig. 3. a) Scanning electron microscope (SEM) photomontage of a single-strand CDB showing evidence for grain-size and pore-size reduction and two initiation zones of incipient strands with fractured grains, with host rock between both of them ([5] Saillet and Wibberley, 2013). b) Single-strand normal-offset cataclastic deformation bands (CDBs) in sands [5].

Fig. 5. REE patterns UCC normalized [7].

Fe and Mn oxides and clays show typical REE signatures. Sandstone REE signatures evolve between host rock and altered sandstone: there is an heavy REE enrichment with the alteration.

Conclusion

The oxidation fronts underline preferential pathways for the ground water, localized along the CDBs (fig. 3). CDBs seem to constitute a trap where the oxides, contained in the fluid, are accumulated.

Fluid circulations have print specific rare earth element (REE) pattern in sandstone host rocks, clays and oxides (fig.5). They particularly print heavy REE enrichment patterns, the light REE remain in fluids and are carried downstream. Further analysis have to be performed on groundwater to verify this hypothesis. BDs are both pipes and barriers to the fluid circulations along the fault zone.

References: [1]Saillet and Wibberley, (2010) *J of Struct Geol* **32**, 1590-1608. [2]Fossen and Bale, (2007) *AAPG Bul* **91**, 1685-1700. [3]Eichhubl et al., (2004) Geol Soc of Am Bul **116**, 1120-1136. [4]Sidga and Wilson, (2003) Water Resources Research **39**, 8p. [5]Saillet and Wibberley, (2013) *AAPG Bulletin* **97**, no. 3, 437-464. [6]Nesbitt and Young, (1982) *Nature* **vol. 299**, 715-717. [7]McLennan, (2001) Geochemistry, Geophysics, Geosystems, **vol. 2**, Issue 4, 24p.