

Developement of a novel and efficient equine SNP genotyping method and its utility in studying the prevalence of genetic diseases, coat color and various traits of interest for equine industry

Elise Oden, Aurelie Godard, Erika Hue, Pierre-Hugues Pitel, Loïc Legrand

▶ To cite this version:

Elise Oden, Aurelie Godard, Erika Hue, Pierre-Hugues Pitel, Loïc Legrand. Developement of a novel and efficient equine SNP genotyping method and its utility in studying the prevalence of genetic diseases, coat color and various traits of interest for equine industry. International symposium of the world association of veterinary laboratory diagnosticians, Jun 2023, Lyon, France. hal-04148742

HAL Id: hal-04148742 https://normandie-univ.hal.science/hal-04148742v1

Submitted on 6 Jul 2023

HAL is a multi-disciplinary open access archive for the deposit and dissemination of scientific research documents, whether they are published or not. The documents may come from teaching and research institutions in France or abroad, or from public or private research centers.

L'archive ouverte pluridisciplinaire **HAL**, est destinée au dépôt et à la diffusion de documents scientifiques de niveau recherche, publiés ou non, émanant des établissements d'enseignement et de recherche français ou étrangers, des laboratoires publics ou privés.



Development of a novel and efficient equine SNP genotyping method and its utility in studying the prevalence of genetic diseases, coat color and various traits of interest for equine industry

Élise ODEN¹, Aurélie GODARD¹, Erika HUE¹,², Pierre-Hugues PITEL¹, Loïc LEGRAND¹,²

- ¹ LABÉO, 1 route de Rosel, Saint-Contest, 14053 Caen Cedex, France
- ² Université de Caen Normandie, UNICAEN, BIOTARGEN, UR7450, 14000 Caen, France

Context and objectives


Next Generation Sequencing (NGS) has enabled the identification of molecular markers widely used to detect causal mutations in horses for genetic disorders or traits as coat color. The aim of this study was to develop and evaluate a SNP custom panel as a potential useful tool for equine genotyping.

GENETIC DISEASE AND COAT COLOR



A selection of 73 markers was made according to the most frequently genetic tests requested by veterinaries and breeders and also based on the OMIA database (Online Mendelian Inheritance in Animals, Sydney School of Veterinary Science).

33 monogenic disorder markers were selected among which the Severe Combined Immunodeficiency (SCID), the Hyperkalaemic Periodic Paralysis (HYPP), the Hoof Wall Separation Disease (HWSD), the Cerebellar Abiotrophy (CA) etc.



40 coat color markers were also selected and primarily concerned the two genes responsible for the basic coat color which control the red and black pigments known as Extension and Agouti genes. Several dilution genes including Cream, Champagne, Pearl and Silver and many genes responsible for white coat patterns as Sabino1, Tobiano or Dominant White were chosen to complete this custom panel.

	Marker type			Localisation		Inheritance			
	SNP	Indel	BigDel	Autosomal	X-linked	Recessive	Incomplete dominant	Dominant	Total
Genetic disorder	22	8	3	30	3	27	0	6	33
Coat color	31	5	4	40	0	5	6	29	40

GAIT PERFORMANCE TRAITS

As equine genetics play a large part in performance and abilities, 35 markers including the DMRT3 mutation were added to the custom panel.

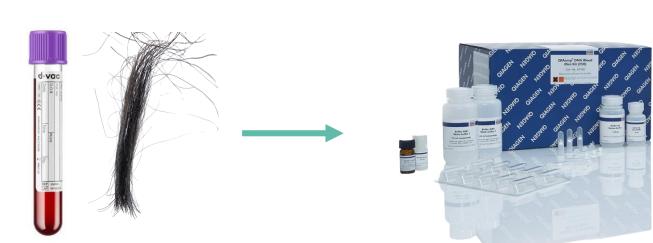
All of them have been previously demonstrated to have an effect on racing performance and trotting techniques in French trotters like ability to pace or tendency to gallop (Ricard et al., 2021).

All the obtained genotype results could be then analyzed by Equibiogenes (Saint Contest, France) to provide to breeders and owners genetic indexes and thus identify the true potential of animals regarding gait, precocity, and genetic inheritance (SynchroGait©).



Material and Methods

IN WET LAB



Blood sample with EDTA or horse hair sample

DNA extraction and purification using the QIAmp® DNA minikit

(QIAGEN)



DNA quantification using the Qubit 4 fluorometer and normalization of sample concentration (3,3 ng/μL)



Library preparation
using the AgriSEQTM HTS
library kit
(Thermofisher)



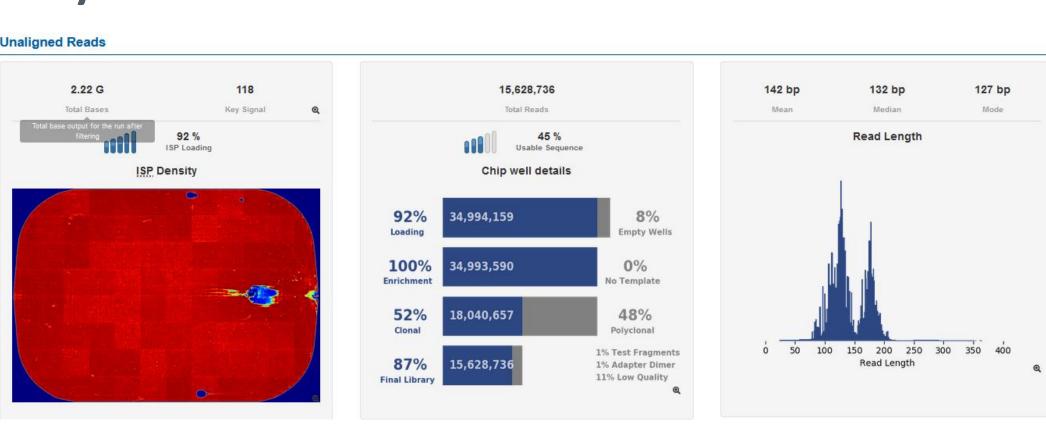
Template preparation and chip loading on the IonChefTM Instrument (Thermofisher)



Sequencing by synthesis on the Ion GeneStudioTM S5 (Thermofisher)

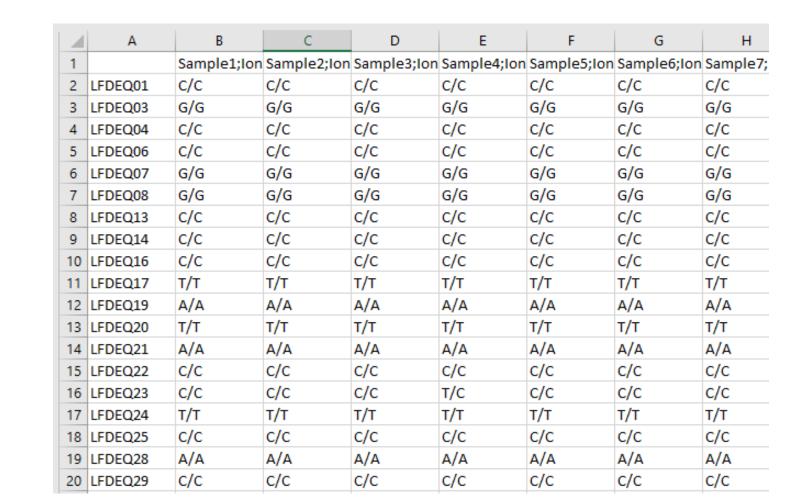
IN DRY LAB

Analysis with the Torrent Server software



Quality control process: Run statistics, read quality, coverage analysis

Aligned BAM with the EquCab 3.0 genome (GCA_002863925.1) VCF files using the VariantCaller plugin



All genotype results were compiled in a csv file with the AgriSumTM toolkit plugin.

Results

For the 108 targets, sample results obtained with the custom panel were compared with the expected genotypes for which results were provided from reference laboratories or obtained after Sanger sequencing analysis. All results were consistent except for 2 markers for which a redesign was needed. Indeed, the custom panel could be if necessary amended or updated if other molecular markers of interest are recently highlighted.

Conclusion

This equine SNP genotyping method based on AgriSEQTM technology resulted in a cost-effective strategy to prevent the disease risk, to study the prevalence of traits and to improve the knowledge about horses' performance and abilities. This efficient tool could thus be easily used in veterinary laboratories for large-scale routine genetic analyses.







