

Zooplankton and suprabenthos of the upstream part of the Seine estuary (France)

Nathan Chauvel, Anaëlle Bernard, Elisa Bou, Frédéric Azémar, Jean-Claude Dauvin, Michèle Tackx, Jean-Philippe Pezy

▶ To cite this version:

Nathan Chauvel, Anaëlle Bernard, Elisa Bou, Frédéric Azémar, Jean-Claude Dauvin, et al.. Zooplankton and suprabenthos of the upstream part of the Seine estuary (France). ECSA 59 Using the best scientific knowledge for the sustainable management of estuaries and coastal seas, Sep 2022, San Sebastian, Spain. hal-03853395

HAL Id: hal-03853395 https://normandie-univ.hal.science/hal-03853395

Submitted on 15 Nov 2022

HAL is a multi-disciplinary open access archive for the deposit and dissemination of scientific research documents, whether they are published or not. The documents may come from teaching and research institutions in France or abroad, or from public or private research centers. L'archive ouverte pluridisciplinaire **HAL**, est destinée au dépôt et à la diffusion de documents scientifiques de niveau recherche, publiés ou non, émanant des établissements d'enseignement et de recherche français ou étrangers, des laboratoires publics ou privés.



INTRODUCTION

Zooplankton and suprabenthos of the upstream **Nathan Chauvel¹**; Aurore Raoux¹; Anaëlle Bernard²; Elisa Bou²; Frédéric Azémar²; Jean-Claude Dauvin¹; Michèle Tackx²; Jean-Philippe Pezy¹



¹ Normandie Univ, UNICAEN, UNIROUEN, Laboratoire Morphodynamique Continentale et Côtière, CNRS UMR 6143 M2C, 24 rue des Tilleuls, 14000 Caen, France ² Functional Ecology and Environment Laboratory (LEFE), UMR 5245 (CNRS-UPS-INPT), Toulouse, France

CHARACTERISTICS OF THE STUDY SITE

The megatidal Seine estuary is located in the northern part of France and has a long and uninterrupted salinity gradient.

Zooplankton and suprabenthos of the lower Seine estuary have been widely studied in the case of GIP Seine-Aval projects. Nonetheless, little is known concerning the structure and the species composition in its oligohaline and freshwater parts.

In the downstream part of the estuary, zooplankton and suprabenthos structures were mainly affected by salinity (Mouny et al., 2000; Mouny & Dauvin, 2002; Dur et al., 2009; Devreker et al., 2010; Pezy et al., 2017; Dur & Souissi, 2018), but nothing is known concerning the abiotic factors that govern their structure in the upstream part.

The estuary is extended over more than **165 km**.

Megatidal regime (tidal range of 8 m at spring tide).

Well marked Maximum Turbidity Zone located between Le Havre and Caudebec according to the season.

Productive habitat highly anthropized (Dauvin et al., 2006), hosting two harbours.


OBJETIVES

- Describe the specific composition and distribution of zooplankton and suprabenthos in the oligonaline and freshwater reaches of the Seine estuary.
- Explore the relationship that may exist between these two compartments (comparison of abundance trends).
- Underline which environmental parameters most affect zooplankton and suprabenthos structures.

METHODOLOGY

Zooplankton was sampled with a sub-surface water **plankton net** (mesh size = 50 μ m, filtering 50L of water) and suprabenthos with a suprabenthic sledge (mesh size $= 500 \ \mu m$).

Abiotic parameters were measured using a Sea-Bird[®] SBE 19 plus CTD profiler.





Counting and identification of organisms with a dissecting microscope and an optical microscope

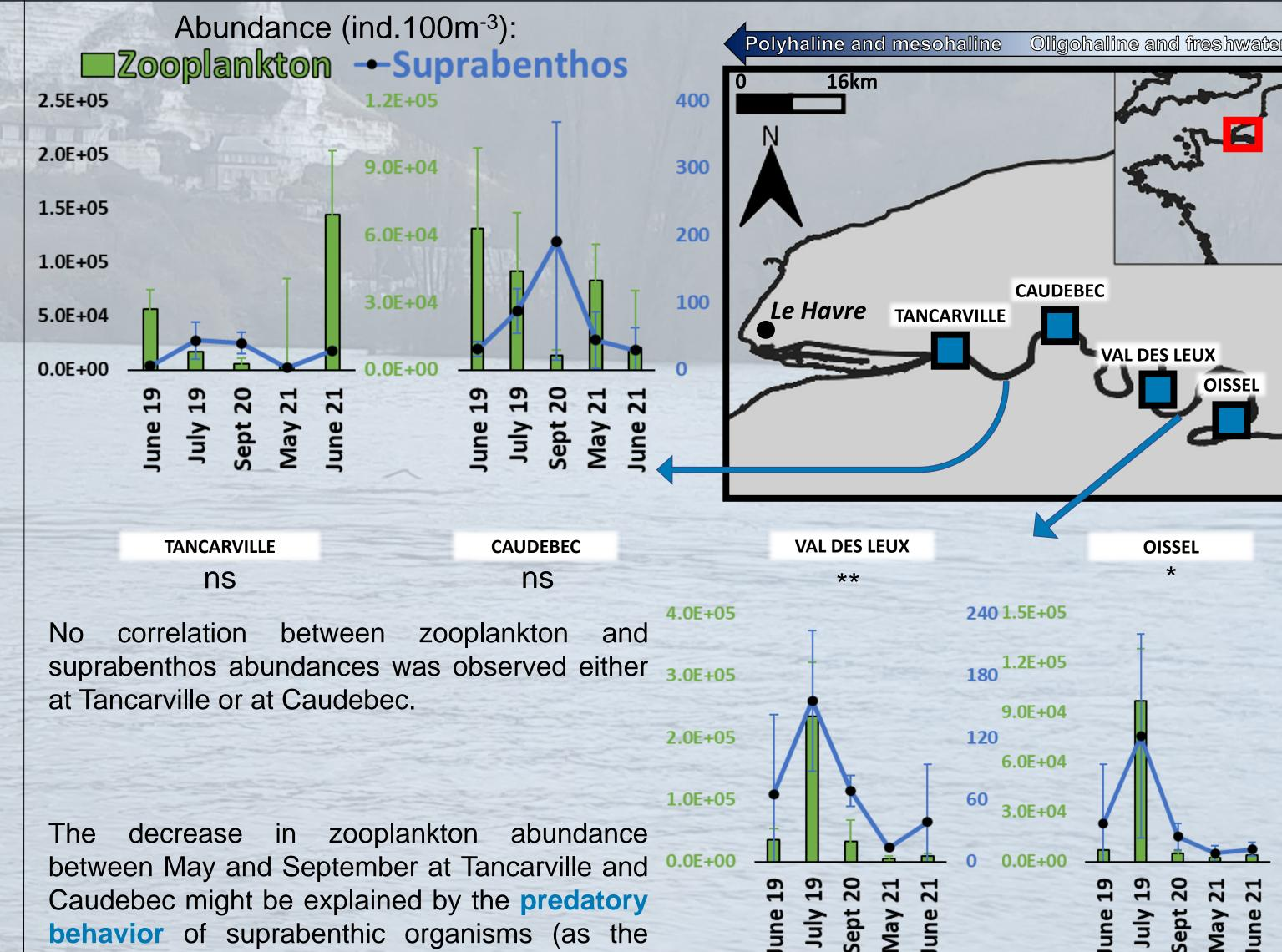
Relationship between zooplankton and suprabenthos → Spearman rank correlation Environmental influence on zooplankton and suprabenthos Redundancy analysis (RDA)

RESULTS

Zooplankton – Suprabenthos diversity

| | | 121032 1000 1010 | Tavanamia rishnasa | | Champen II | | Dieleureneer | |
|-------------------------------------|-------------|------------------|--------------------|--------------|-------------|--------------|------------------|--------------|
| and the first and the second second | | | Taxonomic richness | | Shannon H | | Pielou eveness J | |
| D | | DETHUG | Zooplankton | Suprabenthos | Zooplankton | Suprabenthos | Zooplankton | Suprabenthos |
| Downstream | 0 | June-19 | 6 | 5 | 1.048 | 0.31 | 0.4055 | 0.12 |
| aline | | July-19 | 7 | 8 | 1.664 | 0.94 | 0.5928 | 0.33 |
| | car | sept-20 | 4 | 9 | 1.733 | 0.82 | 0.8666 | 0.26 |
| | Tancarville | May-21 | 5 | 7 | 1.021 | 0.64 | 0.4398 | 0.25 |
| | | June-21 | 7 | 9 | 1.157 | 1.03 | 0.4123 | 0.34 |
| Oligor | | June-19 | 8 | 3 | 1.859 | 1.12 | 0.6196 | 0.7 |
| | Caudebec | July-19 | 7 | 5 | 1.742 | 1.64 | 0.6205 | 0.68 |
| | apr | sept-20 | 6 | 7 | 1.454 | 1.77 | 0.5626 | 0.62 |
| | Cal | May-21 | 6 | 5 | 0.3135 | 0.9 | 0.1213 | 0.55 |
| | | June-21 | 8 | 5 | 1.624 | 1.43 | 0.5413 | 0.75 |
| Freshwater | ХІ | June-19 | 8 | 2 | 2.318 | 0.27 | 0.7727 | 0.27 |
| | Leux | July-19 | 11 | 4 | 1.378 | 1.33 | 0.3983 | 0.69 |
| | des | sept-20 | 7 | 4 | 0.9202 | 0.87 | 0.3278 | 0.42 |
| | Val c | May-21 | 12 | 2 | 2.082 | 0.2 | 0.5807 | 0.2 |
| | > | June-21 | 10 | 3 | 1.536 | 1.3 | 0.4623 | 0.82 |
| | | June-19 | 15 | 3 | 2.405 | 0.64 | 0.6156 | 0.96 |
| | u l | July-19 | 33 | 3 | 2.569 | 1.42 | 0.5092 | 0.89 |
| | Oissel | sept-20 | 19 | 2 | 3.392 | 0.74 | 0.7986 | 0.59 |
| | 0 | May-21 | 17 | 1 | 3.233 | 0 | 0.909 | 0 |
| Upstream | | June-21 | 15 | 2 | 2.643 | 0.61 | 0.6765 | 0.61 |

Zooplankton – Suprabenthos relationship



1.5

Zooplankton taxonomic richness (TR) seems to increases from downstream to upstream, whereas suprabenthos TR decreases from downstream to upstream. Nevertheless, it is not excluded that suprabenthos TR might increase further upstream, as it has been observed in other European estuaries (Mees et al., 1995).

Shannon diversity index (H) is always weak for suprabenthos, but it reaches a high value for zooplankton for the upstream stations. This high diversity might be explained by a high number of taxa (generally more than 15) in this area, and by a good distribution of individuals among taxa (Pielou evenness index > 0.60).

Equitability is higher at Oissel for both compartments. However, suprabenthos displays only a few taxa at this location, which could explain why its equitability is so high at this station.

The low overall diversity of suprabenthos, and the weak diversity of zooplankton in the downstream part of the study area are probably best explained by the ecocline nature of this part of the estuary.

Zooplankton and suprabenthos abundances were positively correlated at the two most upstream stations:

• Val des Leux ($\rho = 0.729, p < 0.01$)

• Oissel ($\rho = 0.477$, p<0.05).

Nauplii larvae

Trichotria tetractis

Top 3 most abundant taxa

Zooplankton **Suprabenthos**

Environmental influence

Scaling 2 00621

Salinity, turbidity and temperature strongly affect both zooplankton and suprabenhtos structure.

Zooplankton and suprabenthos were characterized by a strong spatial (RDA1) and temporal (RDA 2) variations.

hypotheses.

Mysids Neomysis integer, Mesopodopsis

slabberi or the decapods Crangon crangon,

Palaemon longirostris) on zooplankton. These

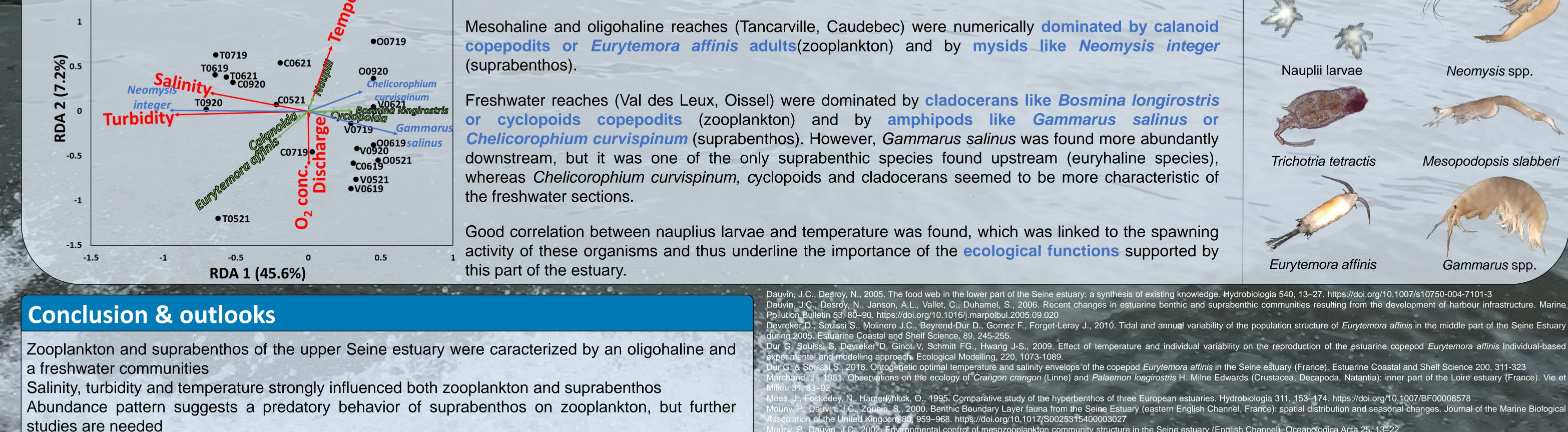
species are known to feed on zooplankton,

especially the Calanoid Eurytemora affinis

(Marchand, 1981; Dauvin & Desroy, 2005) which

is found abundantly in this part of the estuary.

Further studies are needed to confirm these



Eurytemora affinis Dauvin, J.C., Desroy, N., 2005. The food web in the lower part of the Seine estuary: a synthesis of existing knowledge. Hydrobiologia 540, 13-27. https://doi.org/10.1007/s10750-004-7101-3 Dauvin, J.C., Desroy, N., Janson, A.L., Vallet, C., Duhamel, S., 2006. Recent changes in estuarine benthic and suprabenthic communities resulting from the development of harbour infrastructure. Marine

onmental control of mesozooplankton community structure in the Seine estuary (English Channel). Oceanologica Acta 25, 13–22

J.C., 2017. What are the factors driving long-term changes of the suprabenthos in the Seine estuary? Marine Pollution Bulletin 118, 307–318.

Mesopodopsis slabber

Neomysis spp.

Gammarus spp