

Prediction of ignition delay times of Jet A-1/hydrogen fuel mixture using machine learning

Yunzhe Huang, Chongwen Jiang, Kaidi Wan, Zhenxun Gao, Luc Vervisch, Pascale Domingo, Yong He, Zhihua Wang, Chun-Hian Lee, Qiaoyan Cai, et al.

▶ To cite this version:

Yunzhe Huang, Chongwen Jiang, Kaidi Wan, Zhenxun Gao, Luc Vervisch, et al.. Prediction of ignition delay times of Jet A-1/hydrogen fuel mixture using machine learning. Aerospace Science and Technology, 2022, 127, pp.107675. 10.1016/j.ast.2022.107675. hal-03784193

HAL Id: hal-03784193 https://normandie-univ.hal.science/hal-03784193

Submitted on 22 Sep 2022

HAL is a multi-disciplinary open access archive for the deposit and dissemination of scientific research documents, whether they are published or not. The documents may come from teaching and research institutions in France or abroad, or from public or private research centers. L'archive ouverte pluridisciplinaire **HAL**, est destinée au dépôt et à la diffusion de documents scientifiques de niveau recherche, publiés ou non, émanant des établissements d'enseignement et de recherche français ou étrangers, des laboratoires publics ou privés.

Prediction of Ignition Delay Times of Jet A-1/hydrogen Fuel Mixture Using Machine Learning

Yunzhe Huang^a, Chongwen Jiang^a, Kaidi Wan^{a,*}, Zhenxun Gao^a, Luc Vervisch^b, Pascale Domingo^b, Yong He^c, Zhihua Wang^c, Chun-Hian Lee^a, Qiaoyan Cai^d, Jieping Liu^d

^aAircraft and Propulsion Laboratory, Ningbo Institute of Technology & National Laboratory for Computational Fluid Dynamics, School of Aeronautic Science and Engineering, Beihang University, Beijing 100191, China

^bCORIA − CNRS, Normandie Université, INSA de Rouen, 76801

Saint-Etienne-du-Rouvray, France

^cState Key Laboratory of Clean Energy Utilization, Zhejiang University, Hangzhou 310027, China

^dChina Academy of Launch Vehicle Technology, Beijing 100076, China

Abstract

To control the global warming trends, carbon footprint of all the human activities needs to be restricted, including the aviation industry. Mixing hydrogen with commercial kerosene jet fuels appears as a promising alternative fuels to reduce the carbon dioxide emissions of aviation engines. The addition of hydrogen could significantly impact the auto-ignition process of aviation fuels, which is a key ingredient of engine reliability. However, accurate calculations or measurements of ignition delay times over a wide range of pressures, temperatures and fuel blending ratios are complicated and time-consuming. To achieve real-time prediction of ignition delay time for hydrogen-blended jet fuels under various operating conditions, machine learning methods are in-

Email address: wankaidi@buaa.edu.cn (Kaidi Wan)

^{*}Corresponding author.

troduced to build a data-driven proxy model in this work. First, the ignition delay times of Jet A-1/hydrogen fuel mixture are simulated using the well-known HyChem combustion reaction mechanism under different pressures, temperatures, equivalence ratios and blending molar ratios of hydrogen. After some validation against experimental results, an artificial neural network (ANN) model is trained using the database of ignition delay times. Furthermore, a sub-ANN is nested to the original ANN model as an improvement on certain local conditions. The results show that the increase of hydrogen blending ratios can generally accelerate the auto-ignition process except when the temperature is quite low. The ANN models predict the ignition delay times of Jet A-1/hydrogen fuel mixture with good generalization ability and minor computational cost. Moreover, the model prediction accuracy is significantly improved with the nested sub-ANN approach.

Keywords: hydrogen addition, kerosene fuel, ignition delay time, HyChem mechanism, artificial neural network

1. Introduction

- With the increasing concern for global warming and pollutant emissions
- from aviation transportation, researchers are focusing on finding alternative
- fuels with high thermal efficiency and clean emission characteristics [??
- 5]. Hydrogen is considered as one of the most promising clean fuels because
- of its high energy density per mass and zero carbon-related emissions [?].
- 7 Airbus has released "ZEROe" project which aims to develop the world's first
- zero-emission commercial aircraft by 2035. Liquid hydrogen is used as fuel
- for modified gas turbine engines to power the "ZEROe" concept aircraft [1].

However, the production capacity of hydrogen still needs to be developed to fully replace conventional fossil fuels [2]. In this context, one practical approach to progressively improve the combustion and emission characteristics of aircraft engines is to combine hydrogen with fossil fuels [3–6]. Jet A-1 is a type of conventional aviation fuel widely used in aircraft engines, which therefore plays an important role in aviation transportation industry [7, 8]. With the help of hydrogen addition, the concern for carbon dioxide and pollutant emissions of burning Jet A-1 fuel could be mitigated.

Although the Jet A-1/hydrogen fuel mixture has many advantages in the aspect of emission, the design of engine needs to be reassessed since the fuel combustion characteristics change due to the addition of hydrogen. As one of the key issues, ignition and flame stabilization must be maintained with this novel fuel. The complex ignition processes under various engine operating conditions can be quantified by the ignition delay time (IDT), an important parameter for engine design [9]. IDT can be determined from measurements in rapid compression machine and shock tube experiments [10?, 11], so that the modeling of chemistry can be calibrated for numerical simulations [12?]. In the present study, zero-dimensional (0-D) auto-ignition processes of Jet A-1/hydrogen fuel mixture with air are simulated to collect the IDTs. The state-of-the-art HyChem (Hybrid Chemistry) model [13, 14] is introduced, which shows a good efficiency and accuracy in predicting the global combustion properties of jet fuels [13]. The combustion chemistry of Jet A-1 fuel is first modeled by lumped reaction steps for pyrolysis supported by experimental data, and then detailed reaction mechanism is applied to the oxidation process of the pyrolysis products.

Recently, machine learning (ML) methods like artificial neural network 35 (ANN) have been introduced to research combustion [15], flame [?], and ignition process [16]. ANN shows great potential of non-linear regression in tabulating and order reduction, which leads to better prediction with less memory and CPU-time cost [15, 17, 18], also to analyze experimental measurements [19]. Since accurate numerical simulation of 0-D auto-ignition processes using detailed chemical reaction mechanisms is a quite time-consuming process due to solving many degrees of freedom, it is practically useful to develop an quasi-instant ANN proxy model (or digital-twin) for predicting IDTs over a wide range of temperatures, pressures and other parameters relevant to guide engine designs. Such ANN proxy models have been developed in previous studies for hydrogen [20], biodiesel [21] and n-heptane [22]. In addition, recent studies pay more attention to the ML modeling of IDTs of complex mixture fuels. For instance, ML-based IDT models have been developed by Han et al. [9] for methane-dimethyl ether dual fuel, by Jach et al. [23] for various C1C7 hydrocarbonO₂Ar mixtures, and by Cui et al. [24] for n-butane/hydrogen mixtures. However, it is quite challenging to built a single ML/ANN model to accurately predict IDTs of complex mixture fuels under a wide range of engine operating conditions.

To improve the performance of ANN model on complex problems with a high-dimensional distribution of database, new approaches have been introduced into the ANN framework, e.g., clustering [25], multiple multilayer perceptrons [26] and many others [27–29]. To address the large scale of database, Nguyen et al. [25] divide and cluster the entire database to assemble sub-datasets with similar characteristics. Ding et al. [26] employ multiple

multilayer perceptrons to balance relative errors in small and large composition changes. The non-uniform data distribution in a large scale database can results in the problem of poor local prediction of ANN model, which deserves special attentions during the implementation of ANN framework.

The first aim of the present study is to explore the feasibility of using a data-driven ANN proxy model to predict IDTs of Jet A-1/hydrogen fuel mixture under various engine representative operating conditions. The Hy-

66 mixture under various engine representative operating conditions. The Hy67 Chem A1NTC reaction mechanism [13] is employed with 0-D auto-ignition
68 simulations to build the IDTs database covering different pressures, temper69 atures, equivalence ratios and blending molar ratios of hydrogen, which is
70 required for training the ANN model. The second aim is to investigate the
71 performance of nested sub-ANN approach, in which a sub-ANN model is

nested to the original basic ANN model as an improvement on certain local

The rest of this paper is structured as follows. Section 2 explains the 0-

D auto-ignition simulation method, IDT database construction, basic ANN model, and nested sub-ANN approach. In Section 3, results of the 0-D auto-

ignition simulation and ANN model are compared and discussed. Specifically, further validation of HyChem mechanism against experimental data and the

analyses of IDTs for Jet A-1/hydrogen fuel mixture are presented in Section

3.1. Then the performance of the basic ANN model is discussed in Section 3.2 while the improvement of the nested sub-ANN approach is shown in Section

3.3. Finally, the main conclusions of the present study are summarized in

83 Section 4.

conditions.

4 2. Methodology

35 2.1. Numerical method

o-D simulations for the auto-ignition process of Jet A-1/hydrogen fuel mixture with air are performed using the HyChem mechanism [13]. Ignition delay processes are simulated in a constant volume and adiabatic reactor at specified initial temperatures and pressures to investigate ignition delay time. The open source library of python for chemical kinetics Cantera 2.4.0 [30] is used to simulate the ignition process with the HyChem mechanism.

Since the HyChem mechanism is originally developed for the Jet A-1 fuel, it is necessary to justify its application to the Jet A-1/hydrogen fuel mixture. However, the experimental IDT results of Jet A-1/hydrogen fuel mixture are unavailable yet. Hence, the auto-ignition processes of Jet A-1 and hydrogen are simulated using the HyChem mechanism and compared against experimental IDT results of Jet A-1 and hydrogen, respectively. The validation results will be shown in Section 3.1. After this validation, the HyChem mechanism is considered as applicable to the Jet A-1/hydrogen

2.2. Database construction

fuel mixture.

To develop a data-driven proxy model for predicting IDT of Jet A-1/hydrogen fuel mixture, a database constitute of adequate training data is required. Here, the database is four dimensional which involves temperatures (T), pressures (P), equivalence ratios (ϕ) and blending molar ratios of hydrogen (R) as the feature channels. As summarized in Table 1, the IDTs of Jet A-1/hydrogen fuel mixture are simulated taking different combinations

of the four features in the range of $P=1.0\sim 20.0$ atm, $T=800\sim 1600$ K, $\phi = 0.5 \sim 1.5$, and $R = 0 \sim 0.5$ as the initial conditions. 109

Finally, the entire database contains 104,000 samples of IDT determined 110 from 0-D auto-ignition simulations. Figure 1 shows the non-uniform distribution of the obtained IDTs spanning multiple scales from 1 µs to 10⁵ µs. It features a typical long tail distribution. IDTs with extremely low values are 113 the vast majority (75% of IDTs are below 1692 µs) while a few IDTs take 114 quite high values. In this case, the data-driven proxy model can be more difficult to train or have lower accuracy because of the outliers with high values.

Table 1: Initial conditions of 0-D auto-ignition simulations to generate IDT database of Jet A-1/hydrogen fuel mixture.

Feature	Range	Division Value
Pressure (atm)	$1.0\sim20.0$	1.0
Temperature (K)	$800 \sim 1600$	10
Equivalence ratio (-)	$0.5 \sim 1.5$	0.1
Blending molar ratio of hydrogen (-)	$0 \sim 0.5$	0.1

2.3. Artificial neural network model

122

123

To perform highly nonlinear regression of the IDT database, a single ANN 119 model is first introduced as the basic data-driven proxy model for predicting 120 IDTs of Jet A-1/hydrogen fuel mixture. The ANN model has multiple hidden 121 layers with fully connected neurons in each layer. As shown in Fig. 2, the basic ANN has an input layer with 4 neurons corresponding to the four input features, i.e., the z-score normalized pressure, temperature, equivalence ratio

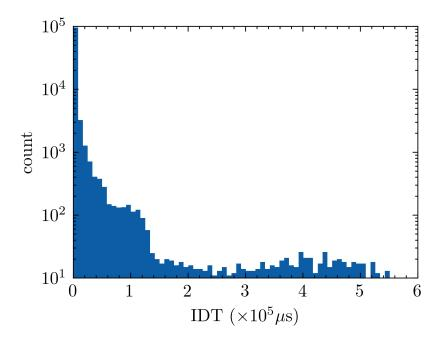


Figure 1: Long tail distribution of IDT (ignition delay time) values of Jet A-1/hydrogen fuel mixture in the obtained database containing 104,000 samples.

and blending molar ratio of hydrogen. 5 hidden layers are employed with 80 neurons in each layer. Rectified linear unit (ReLU) function is set as the activation function of every neuron. The label of the output layer is the logarithmic normalized IDT, which is expressed as

$$y' = \frac{\ln(y)}{\ln(y_{\text{max}})},\tag{1}$$

where y represents the IDT and y' is the normalized IDT. Table 2 summarizes the details of the basic ANN model, which contains in total 26,401 trainable parameters of weights and biases. The model is built with TensorFlow 2.4.1 [31], an open-source machine learning framework in Python.

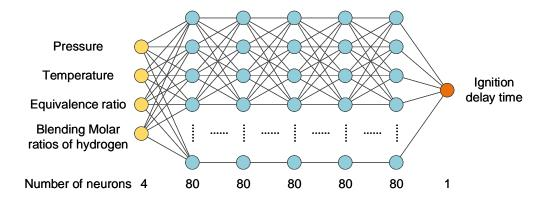


Figure 2: Structure of the basic ANN model. 4 input features: pressure, temperature, equivalence ratio and blending molar ratio of hydrogen. 5 hidden layers with 80 neurons in each one. Output layer: IDT.

The entire IDT database is divided into training set and testing set, with the proportion of 80% and 20%, respectively. The model is trained by the Adam optimization algorithm [32] to minimize the loss function of Mean Square Error (MSE) in Eq. (2).

$$MSE = \frac{1}{n} \sum_{i=0}^{n} (y_i - \hat{y}_i)^2,$$
 (2)

where n is the number of samples, while y_i and \hat{y}_i are the true value and prediction of the i-th sample, respectively. In the training procedure, the whole training database is decomposed to 2080 batches with 40 data points per batch to train the ANN for 500 epoches. The learning rate is initially set to 10^{-3} and gets reduced by 20% each time if the MSE loss does not drop for 10 epochs during the training. The lower limit of the learning learning rate is set to 10^{-5} . To better evaluate the prediction performance of the ANN, Mean Relative Error (MRE) in Eq. (3) is calculated as an additional indicator.

$$MRE(\%) = \frac{100}{n} \sum_{i=0}^{n} \left| \frac{y_i - \hat{y}_i}{y_i} \right|.$$
 (3)

46 2.4. Nested sub-ANN approach

In this section, we propose a nested sub-ANN approach to further improve 147 the prediction performance over the wide IDT range from 1 μs to 10^5 μs . Because of the long tail distribution of the IDT database (Fig. 1), numerous data points with low IDT and few ones with high IDT appear in the database 150 together, leading to adverse effects on the training of the ANN model. For 151 instance, the outliers with high IDT have a larger impact on the loss function of Eq. 3 than the data points with low IDT. The optimization of the ANN prediction on these low IDT data points then becomes difficult since their 154 contributions on the loss function are minor. To improve this situation, a 155 sub-ANN is trained specially for the conditions where the basic ANN make 156 poor predictions.

Table 2: Structures of the basic ANN and nested sub-ANN models					
Model	Total parameters	Layer type	Neuron number	Activation function	
ANN	26,401	Input	4		
		Dense	80	ReLU	
		Dense	80	ReLU	
		Dense	80	ReLU	
		Dense	80	ReLU	
		Dense	80	ReLU	
		${\bf Dense}({\bf Output})$	1		
sub-ANN	10,801	Input	4		
		Dense	64	ReLU	
		Dense	64	ReLU	
		Dense	48	ReLU	
		Dense	64	ReLU	
		Dense(Output)	1		

The data points with IDT $< 10^3~\mu s$ are collected from the original database to train the sub-ANN model. As summarized in Table 2, the sub-ANN model has a lighter structure than the basic ANN, because the subset contains fewer and more concentrated data points. By reducing the number of hidden layers to 4 and cutting down neuron numbers, the sub-ANN model has only 10,801 trainable parameters.

The overall training and predicting processes of the nested sub-ANN approach is demonstrated in Fig. 3. For the training process, the data points with IDT $< 10^3$ µs featuring a large local relative error during the basic ANN training are collected to form a subset database. A sub-ANN is then trained only with the subset and nested to the basic ANN, appearing as a combined dual-ANN model. For the predicting process, the IDT is first predicted by

the basic ANN with the input features. Then, if the predicted IDT falls in the governing region of the sub-ANN, i.e., $< 10^3 \mu s$, it is predicted again by the sub-ANN to be the final prediction.

3. Results and discussion

3.1. Ignition delay time

Figure 4 shows the comparison between the simulated IDTs using the HyChem mechanism and experimental data [33, 34] of Jet A-1 in the range of $P=3\sim 15$ atm, $T=650\sim 1400$ K and $\phi=0.5\sim 1.5.$ In Fig. 4(a), the simulated IDTs agree well with the experimental data [33] in the linear 178 region at the pressure of 3, 6 and 12 atm compared. Figure 4(b) shows 179 that the negative temperature coefficient (NTC) characteristic of the Jet A-1 can be generally well captured by the HyChem mechanism, although the simulated NTC regions appear at higher temperatures with lower IDTs in 182 comparison to the experimental data [34]. Overall, the simulation profiles of 183 IDT versus temperature of the Jet A-1 by the HyChem mechanism have a 184 good agreement with the experimental measurements. 185

Figure 5 shows the profiles of IDT versus temperature of hydrogen at 4.0/16.0 atm under fuel-lean, stoichiometric and fuel-rich conditions. The simulated IDTs of hydrogen by the HyChem mechanism match well with the experimental measured IDTs [35] under those various conditions. Compared to the Jet A-1 fuel, hydrogen does not show the NTC characteristic and its IDT increase monotonically with the temperature decreasing.

The above results demonstrate that the HyChem mechanism can capture the auto-ignition process of Jet A-1 and hydrogen fuels reasonably well. On

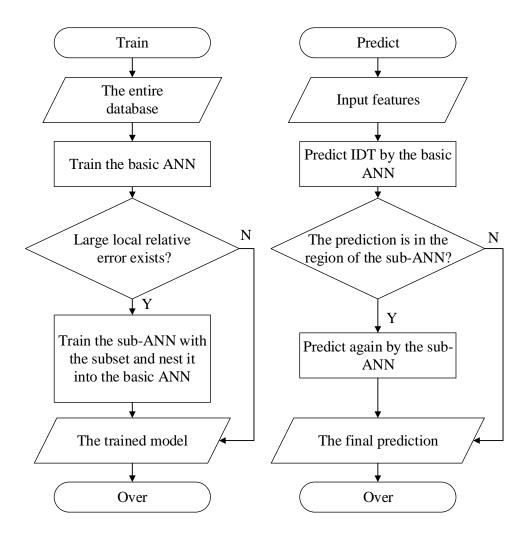


Figure 3: Flowchart of the overall training (left) and predicting (right) processes of the nested sub-ANN approach.

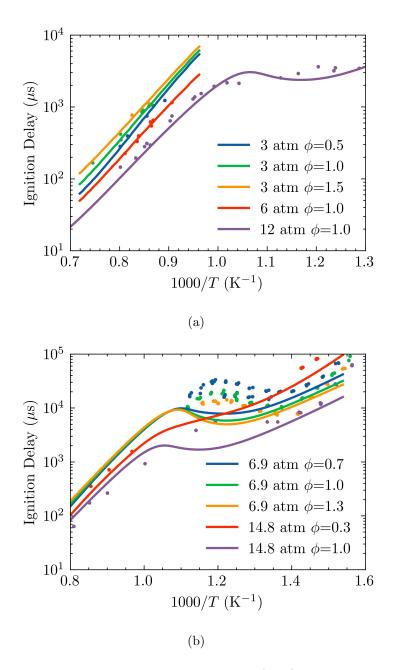


Figure 4: Comparisons between the HyChem simulated (lines) and experimental measured (symbols) IDTs of Jet A-1 under various temperature, pressure and equivalence ratio conditions.

that basis, the HyChem mechanism is regarded as applicable for the autoignition simulations of Jet A-1/hydrogen fuel mixture. The IDT database
of the Jet A-1/hydrogen fuel mixture is then built by varying the initial
conditions, i.e., temperature, pressure, equivalence ratio and blending molar
ratio of hydrogen. Part of the IDT database is shown in Figs. 6 and 8.

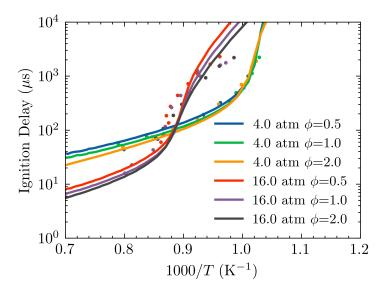


Figure 5: Comparisons between the HyChem simulated (lines) and experimental measured (symbols) IDTs of hydrogen under various temperature, pressure and equivalence ratio conditions.

Figure 6 shows the characteristics of IDT of the mixture fuel with various blending molar ratio of hydrogen addition in the temperature range of $T=800 \sim 1600$ K, at p=1, 5, 10 and 20 atm and $\phi=1.0$. In the range of T>1000 K, the logarithmic IDT keeps an almost linear relationship with T^{-1} , while the hydrogen addition have only slight influence on the IDT. Specifically, the IDT gets shorter with the increase of blending molar ratio of hydrogen. Besides, the influence becomes more apparent at relatively lower

temperatures in this linear region, e.g., at the peak of IDTs plotted in Fig. 6(b). Notably, the opposite trend can appear at the NTC region where the hydrogen addition leads to a longer IDT at low temperatures. For example in Fig. 6(c), the reverse of the hydrogen addition effects on IDT occurs around T < 820 K under the pressure P = 10 atm.

The opposite effects of hydrogen addition depending on temperature has 211 also been reported in previous studies on hydrogen blending with methyl 212 butanoate [36] and n-heptane/n-decane [37]. The OH radical-related reaction 213 rates decrease at low temperatures but increase at high temperatures upon 214 hydrogen addition, lending to the change of production rates of the OH, 215 HO_2 and H_2O_2 radicals [36]. Figure 7 shows that the OH mass fraction gets 216 lower at 800 K but higher at 900 K with the increasing blending ratio of 217 hydrogen. Hence, hydrogen acts as an ignition inhibitor of the fuel mixture at low temperatures such as 800 K, but it promotes the ignition process at 219 higher temperature, e.g., 900 K.

In Fig. 8, the changes of IDT of Jet A-1/hydrogen fuel mixture over pressures are shown by the curves colored by pressure from 1 atm to 20 atm. The blending molar ratio of hydrogen is fixed as 50%. The bright zones featuring a high pressure get lower IDT compared to the dark zones featuring a low pressure, which means increasing pressure can reduce IDT for the hydrogen-enriched mixture fuel. On the other hand, the NTC characteristic of the Jet A-1/hydrogen fuel mixture becomes less obvious as the pressure increase. Especially for P = 20 atm, the NTC characteristic gets disappear and the IDT increase monotonically as the temperature decreases.

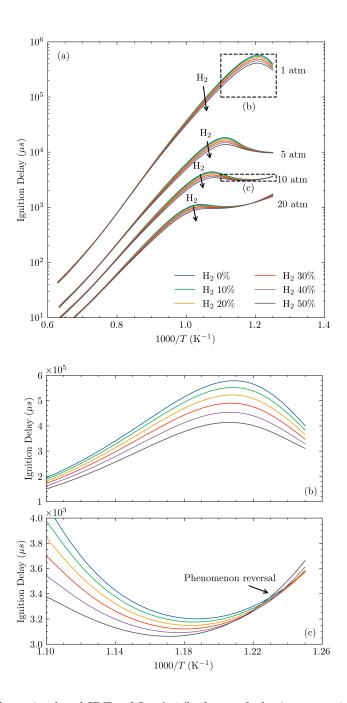


Figure 6: HyChem simulated IDTs of Jet A-1/hydrogen fuel mixture at $\phi = 1.0$. (a) The blending molar ratio of hydrogen increases in the arrow direction for each pressure group profiles; (b) Zoomed-in profiles for P = 1 atm; (c) Zoomed-in profiles for P = 10 atm.

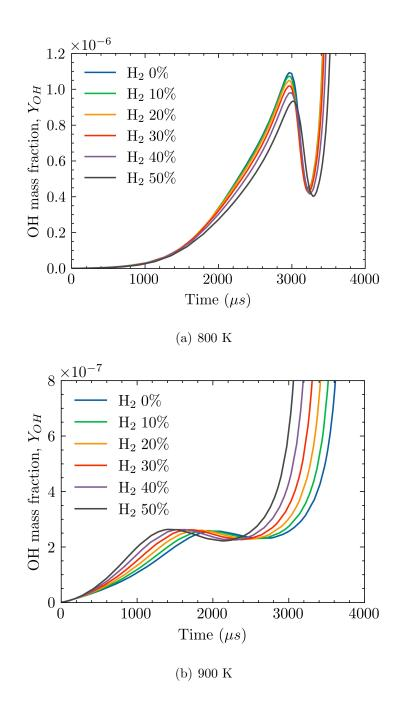


Figure 7: Time evolution of OH mass fraction during the ignition process of Jet A-1/hydrogen fuel mixture at P=10 atm and $\phi=1.0$.

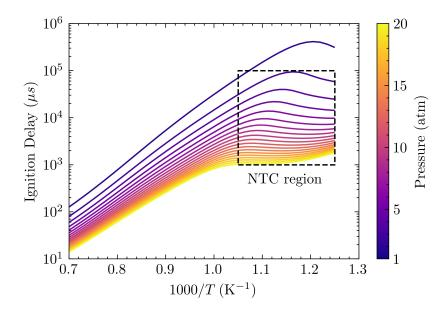


Figure 8: HyChem simulated IDTs of Jet A-1/hydrogen fuel mixture at $\phi = 1.0$ and R = 50%. The pressure between 1 atm and 20 atm is indicated by the color of the curves.

3.2. Prediction of the basic ANN model

The comparisons between the predicted IDTs by the basic ANN model and the simulated IDTs using the HyChem mechanism, which are seen as the reference true values, are shown in Figs. 9 and 10.

Performance of the trained basic ANN model is evaluated on the test set containing 20,800 data points. Figure 9 shows the good agreement between ANN predictions and reference true values and the correlation coefficient R^2 reaches 0.9994. The MRE of the ANN predictions is 1.0377%, and the relative error mainly locates in the range of $\pm 5\%$ with a normal distribution. The comparison between the simulated IDT profiles by the HyChem mechanism and predictions by the basic ANN model are shown in Fig. 10, in which four typical cases are plotted as examples. The predictions by the

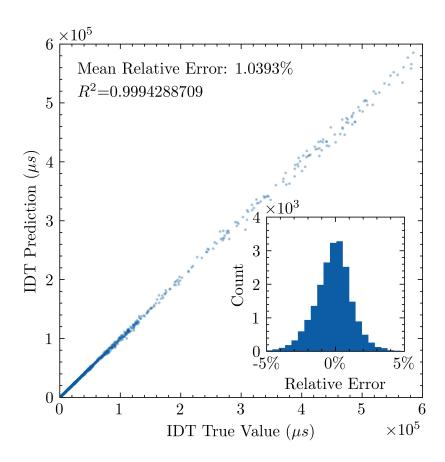


Figure 9: Comparison between the IDT reference true values and the predictions by the basic ANN on the test set. The subplot shows the distribution of relative errors.

ANN model are in good agreement with the HyChem simulation results.
Though, the subplot shows a slight departure in Case I under high temperature conditions.

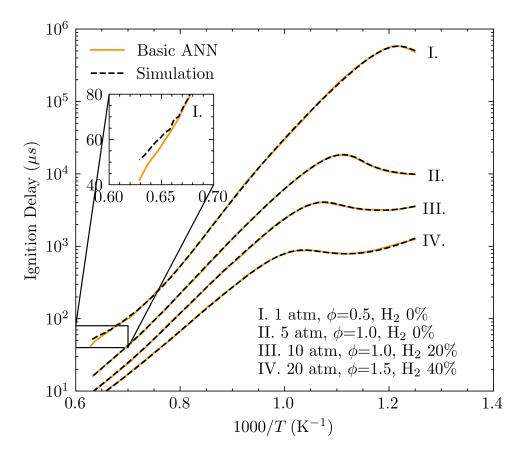


Figure 10: Comparison between the HyChem simulated IDT profiles and the basic ANN predictions under various pressure, equivalence ratio and hydrogen blending ratio conditions. The subplot is the zoomed-in view of the Case I.

3.3. Improvement with the nested sub-ANN model

In order to control the departures observed under high temperature conditions, as proposed above a sub-ANN is nested to the basic ANN to improve

the IDT predictions.

249

250

251

254

Figure 11(a) illustrates the distribution of relative errors of the basic ANN prediction. The subplot shows that some outliers with extremely low IDT can have large relative errors up to 10%. Besides, the probability density curves have flat circular shapes, indicating data points with low IDTs are more likely to have larger relative errors.

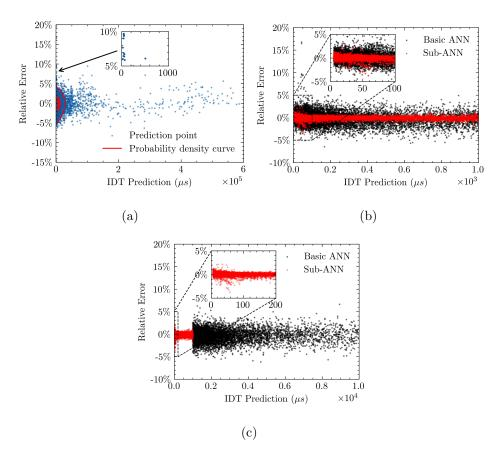


Figure 11: Scatter plots of relative errors against IDT predictions by the ANN models. (a) Results of the basic ANN model. (b) Comparison between the basic ANN and the sub-ANN for IDT $< 10^3$ µs. (c) Results of the combined dual-ANN model.

The relative errors of the basic ANN (black dots) and the sub-ANN (red

dots) for the subset data with IDT $< 10^3$ µs are compared in Fig. 11(b). The relative error of the sub-ANN is obviously lower than the basic ANN, although the subplot shows the performance of the sub-ANN deteriorates in the range of IDT < 100 µs. If a higher accuracy is required, another nested sub-ANN can be introduced to deal with the smaller range of data. Figure 11(c) shows the relative error distributions of the combined dual-ANN model. It can be observed that the prediction accuracy for the low IDT region has been significantly improved with the nested sub-ANN approach, as the relative error is reduced to $\pm 5\%$.

Figure 12 compares the IDT profiles of 9 typical cases in the high temperature region among the HyChem simulations, basic ANN predictions and predictions by the nested sub-ANN approach. The blue dashed lines, representing the nested sub-ANN predictions, exactly overlap the black lines representing the HyChem simulation results. Hence, the nested sub-ANN approach is an effective method to improve ANN accuracy by reducing large local relative errors.

Table 3 compares the normalized CPU time cost among the HyChem simulation, the basic ANN and the nested sub-ANN approaches for predicting IDTs of the 9 cases in Fig. 12. The basic ANN model is 10³ times faster than the HyChem simulation method. The nested sub-ANN model is slower than the basic one because two ANNs are used to improve the prediction accuracy. However, since its CPU cost is still much lower than the HyChem simulation, the nested sub-ANN approach is worth to employ.

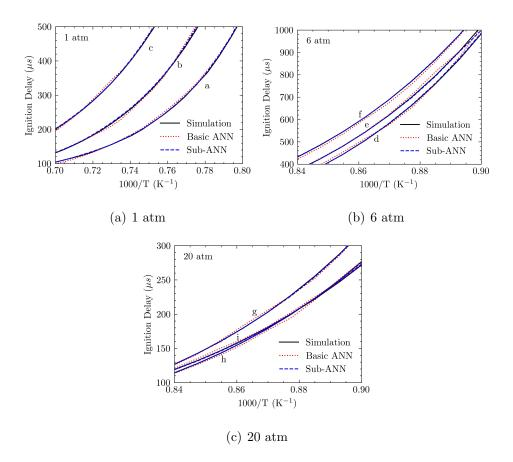


Figure 12: Comparison of the IDT profiles predicted by HyChem simulation, the basic ANN and the nested sub-ANN approach. 9 typical cases are plotted. Case a: $\phi=0.5, R=0\%$. Case b: $\phi=1.0, R=20\%$. Case c: $\phi=1.5, R=40\%$. Case d: $\phi=0.5, R=0\%$. Case e: $\phi=1.0, R=20\%$. Case f: $\phi=1.5, R=40\%$. Case g: $\phi=0.5, R=0\%$. Case h: $\phi=1.0, R=20\%$. Case i: $\phi=1.5, R=40\%$.

Table 3: Normailized Averaged CPU time cost of HyChem simulation and ANN proxy models to predict IDTs. (Normalization by the basic ANN model)

HyChem	Basic ANN	Nested sub-ANN
1493.7	1.0	2.0

4. Conclusions

292

297

299

In this work, the ignition delay times (IDTs) of Jet A-1/hydrogen fuel mixture under a wide range of operating conditions, including various tem-280 peratures, pressures, equivalence ratios and blending molar ratios of hydro-281 gen, are numerically investigated first. Zero-dimensional auto-ignition simu-282 lations of the fuel mixture with air are performed using the HyChem mecha-283 nism [13] to obtain the IDTs. The IDT vs. T^{-1} profiles of Jet A-1/hydrogen fuel mixture feature both a linear region and a negative temperature coeffi-285 cient (NTC) region. The addition of hydrogen can shorten the IDTs of the 286 mixture in most cases especially under high temperatures, while this effect 287 is not obvious under the conditions with both a low temperature and a high pressure. Moreover, hydrogen is found to increase the IDTs of the mixture at temperature lower than 820 K. It means hydrogen can act as ignition pro-290 moter or inhibitor of the fuel mixture under different operating conditions. 291

With the help of numerical simulation, an IDT database of Jet A-1/hydrogen fuel mixture containing 104,000 data points is built. The performance of data-driven artificial neural network (ANN) modeling approach on predicting the IDTs of the mixture fuel is then investigated. A basic ANN model with 5 hidden layers is found to achieve good predictions on the IDTs with a mean relative error of 1%. However, the maximum local relative error can reach up to 10% for the conditions with short IDT. A nested sub-ANN approach is therefore proposed to improve the accuracy of predictions under those conditions with a specialized sub-ANN model nested to the original basic ANN model. The proposed nested sub-ANN approach successfully reduces the maximum local relative error of ANN predictions to below 5%.

The proposed data-driven ANN approaches are around 10^3 times faster than the classic HyChem simulation method on IDT prediction.

It should be noted that the developed data-driven ANN models of IDTs of the Jet A-1/hydrogen fuel mixture are trained from purely numerical predictions of the HyChem mechanism, since the experimental IDT results of the Jet A-1/hydrogen fuel mixture are not available yet. However, once the experimental IDT results of the mixture become available in the future, the numerical IDT database can then be calibrated and the proposed data-driven modeling approach can be readily applied.

312 Acknowledgments

This work was jointly supported by the National Natural Science Foundation of China (52076008, 11972061, 11872094, 11721202), the Zhejiang
Provincial Natural Science Foundation (LGJ21E060001), and the State Key
Laboratory of Clean Energy Utilization (Open Fund Project No. ZJUCEU2020008).

317 References

- [1] Airbus, Hydrogen: An important pathway to our zero-emission ambition (2021).
- URL https://www.airbus.com/innovation/zero-emission/
 hydrogen.html
- [2] S. Rondinelli, R. Sabatini, A. Gardi, Challenges and Benefits offered by Liquid Hydrogen Fuels in Commercial Aviation, Practical Responses to Climate Change (PRCC), Melbourne, Australia, 2014.

- [3] H. Pan, S. Pournazeri, M. Princevac, J. W. Miller, S. Mahalingam, M. Y. Khan, V. Jayaram, W. A. Welch, Effect of hydrogen addition on criteria and greenhouse gas emissions for a marine diesel engine, International Journal of Hydrogen Energy 39 (21) (2014) 11336–11345.
- ³²⁹ [4] Y. Zhang, Numerical study on auto-ignition characteristics of hydrogenenriched methane under engine-relevant conditions, Energy Conversion and Management 200 (2019) 112092.
- 5] S. Lee, S. Song, A rapid compression machine study of hydrogen effects on the ignition delay times of n-butane at low-to-intermediate temperatures, Fuel 266 (2020) 116895.
- [6] J. Chen, X. Jiang, X. Qin, Z. Huang, Effect of hydrogen blending on the
 high temperature auto-ignition of ammonia at elevated pressure, Fuel
 287 (2021) 119563.
- ³³⁸ [7] H. S. Han, C. H. Sohn, J. Han, B. Jeong, Measurement of combus-³³⁹ tion properties and ignition delay time of high performance alternative ³⁴⁰ aviation fuels, Fuel 303 (2021) 121243.
- [8] P. Vozka, G. Kilaz, A review of aviation turbine fuel chemical composition-property relations, Fuel 268 (2020) 117391.
- [9] W. Han, Z. Sun, A. Scholtissek, C. Hasse, Machine Learning of ignition
 delay times under dual-fuel engine conditions, Fuel 288 (2021) 119650.
- ³⁴⁵ [10] K. Hakimov, F. Arafin, K. Aljohani, K. Djebbi, E. Ninnemann, S. S. Vasu, A. Farooq, Ignition delay time and speciation of dibutyl ether at high pressures, Combustion and Flame 223 (2021) 98–109.

- [11] M. Alabbad, Y. Li, K. AlJohani, G. Kenny, K. Hakimov, M. Al-lehaibi,
 A.-H. Emwas, P. Meier, J. Badra, H. Curran, A. Farooq, Ignition delay
 time measurements of diesel and gasoline blends, Combustion and Flame
 222 (2020) 460–475.
- ³⁵² [12] D. Glushkov, A. Kosintsev, G. Kuznetsov, V. Vysokomorny, Numeri-³⁵³ cal simulation of ignition of a typical gel fuel particle, based on organic ³⁵⁴ polymer thickener, in a high-temperature air medium, Acta Astronau-³⁵⁵ tica 178 (2021) 272–284.
- [13] H. Wang, R. Xu, K. Wang, C. T. Bowman, R. K. Hanson, D. F. Davidson, K. Brezinsky, F. N. Egolfopoulos, A physics-based approach to modeling real-fuel combustion chemistry I. Evidence from experiments, and thermodynamic, chemical kinetic and statistical considerations, Combustion and Flame 193 (2018) 502–519.
- [14] R. Xu, K. Wang, S. Banerjee, J. Shao, T. Parise, Y. Zhu, S. Wang,
 A. Movaghar, D. J. Lee, R. Zhao, X. Han, Y. Gao, T. Lu, K. Brezinsky, F. N. Egolfopoulos, D. F. Davidson, R. K. Hanson, C. T. Bowman,
 H. Wang, A physics-based approach to modeling real-fuel combustion chemistry II. Reaction kinetic models of jet and rocket fuels, Combustion and Flame 193 (2018) 520–537.
- [15] K. D. Wan, C. Barnaud, L. Vervisch, P. Domingo, Chemistry reduction
 using machine learning trained from non-premixed micro-mixing model ing: Application to DNS of a syngas turbulent oxy-flame with side-wall
 effects, Combustion and Flame 220 (2020) 119–129.

- [16] P. P. Popov, D. A. Buchta, M. J. Anderson, L. Massa, J. Capecelatro,
 D. J. Bodony, J. B. Freund, Machine learning-assisted early ignition
 prediction in a complex flow, Combustion and Flame 206 (2019) 451–
 466.
- Rate-Controlled Constrained Equilibrium (RCCE) and Artificial Neural Networks (ANNs), with application to turbulent non-premixed CH4/H2/N2 flames, Proceedings of the Combustion Institute 34 (1) (2013) 1465–1473.
- [18] L. L. C. Franke, A. K. Chatzopoulos, S. Rigopoulos, Tabulation of combustion chemistry via Artificial Neural Networks (ANNs): Methodology
 and application to LES-PDF simulation of Sydney flame L, Combustion
 and Flame 185 (2017) 245–260.
- [19] K. D. Wan, S. Hartl, L. Vervisch, P. Domingo, R. Barlow, C. Hasse,
 Combustion regime identification from machine learning trained by Raman/Rayleigh line measurements, Combustion and Flame 219 (2020)
 168–274.
- ³⁸⁸ [20] Z. Zhao, Z. Chen, S. Chen, Correlations for the ignition delay times of ³⁸⁹ hydrogen/air mixtures, Chinese Science Bulletin 56 (2) (2011) 215–221.
- [21] Y. Snchez-Borroto, R. Piloto-Rodriguez, M. Errasti, R. Sierens, S. Verhelst, Prediction of Cetane Number and Ignition Delay of Biodiesel Using Artificial Neural Networks, Energy Procedia 57 (2014) 877–885.

- [22] W. Liu, J. Zhang, Z. Huang, D. Han, Applicability of high dimensional model representation correlations for ignition delay times of n-heptane/air mixtures, Frontiers in Energy 13 (2) (2019) 367–376.
- [23] A. Jach, M. Zbikowski, K. Malik, A. Teodorczyk, Ignition delay time
 model based on a deep neural network, in: Proceedings of the 27th
 International Colloquium on the Dynamics of Explosions and Reactive
 Systems, Institute for Dynamics of Explosions and Reactive Systems,
 Beijing, China, 2019, p. 65.
- [24] Y. Cui, Q. Wang, H. Liu, Z. Zheng, H. Wang, Z. Yue, M. Yao, Development of the ignition delay prediction model of n-butane/hydrogen
 mixtures based on artificial neural network, Energy and AI 2 (2020)
 100033.
- [25] H.-T. Nguyen, P. Domingo, L. Vervisch, P.-D. Nguyen, Machine learning
 for integrating combustion chemistry in numerical simulations, Energy
 and AI 5 (2021) 100082.
- [26] T. Ding, T. Readshaw, S. Rigopoulos, W. Jones, Machine learning tabulation of thermochemistry in turbulent combustion: An approach based on hybrid flamelet/random data and multiple multilayer perceptrons, Combustion and Flame 231 (2021) 111493.
- 412 [27] H. Liu, H.-q. Tian, Y.-f. Li, Comparison of two new ARIMA-ANN and
 413 ARIMA-Kalman hybrid methods for wind speed prediction, Applied
 414 Energy 98 (2012) 415–424.

- ⁴¹⁵ [28] L. T. Le, H. Nguyen, J. Dou, J. Zhou, A Comparative Study of PSO-⁴¹⁶ ANN, GA-ANN, ICA-ANN, and ABC-ANN in Estimating the Heating ⁴¹⁷ Load of Buildings Energy Efficiency for Smart City Planning, Applied ⁴¹⁸ Sciences 9 (13) (2019) 2630.
- [29] Y. Zhang, G. Pan, B. Chen, J. Han, Y. Zhao, C. Zhang, Short-term
 wind speed prediction model based on GA-ANN improved by VMD,
 Renewable Energy 156 (2020) 1373–1388.
- [30] D. G. Goodwin, R. L. Speth, H. K. Moffat, B. W. Weber, Cantera: An Object-oriented Software Toolkit for Chemical Kinetics, Thermodynamics, and Transport Processes, https://www.cantera.org, version 2.4.0 (2018).
- [31] M. Abadi, A. Agarwal, P. Barham, E. Brevdo, Z. Chen, C. Citro, G. S. 426 Corrado, A. Davis, J. Dean, M. Devin, S. Ghemawat, I. Goodfellow, 427 A. Harp, G. Irving, M. Isard, Y. Jia, R. Jozefowicz, L. Kaiser, M. Kud-428 lur, J. Levenberg, D. Mané, R. Monga, S. Moore, D. Murray, C. Olah, 429 M. Schuster, J. Shlens, B. Steiner, I. Sutskever, K. Talwar, P. Tucker, 430 V. Vanhoucke, V. Vasudevan, F. Viégas, O. Vinyals, P. Warden, M. Wattenberg, M. Wicke, Y. Yu, X. Zheng, TensorFlow: Large-Scale Ma-432 chine Learning on Heterogeneous Systems, software available from ten-433 sorflow.org (2015). 434 URL http://tensorflow.org/ 435
- 436 [32] D. P. Kingma, J. Ba, Adam: A Method for Stochastic Optimization, 437 arXiv:1412.6980 [cs].

- 438 [33] Y. Zhu, S. Li, D. F. Davidson, R. K. Hanson, Ignition delay times of 439 conventional and alternative fuels behind reflected shock waves, Pro-440 ceedings of the Combustion Institute 35 (1) (2015) 241–248.
- [34] A. R. De Toni, M. Werler, R. M. Hartmann, L. R. Cancino, R. Schiel,
 M. Fikri, C. Schulz, A. A. M. Oliveira, E. J. Oliveira, M. I. Rocha, Ignition delay times of Jet A-1 fuel: Measurements in a high-pressure shock
 tube and a rapid compression machine, Proceedings of the Combustion
 Institute 36 (3) (2017) 3695–3703.
- [35] E. Hu, L. Pan, Z. Gao, X. Lu, X. Meng, Z. Huang, Shock tube study
 on ignition delay of hydrogen and evaluation of various kinetic models,
 International Journal of Hydrogen Energy 41 (30) (2016) 13261–13280.
- [36] S. Lee, S. Song, Hydrogen effects on ignition delay time of methyl butanoate in a rapid compression machine, International Journal of Energy
 Research 45 (4) (2021) 5602–5618.
- [37] S. Frolov, S. Medvedev, V. Basevich, F. Frolov, Self-ignition of hydro carbonhydrogenair mixtures, International Journal of Hydrogen Energy
 38 (10) (2013) 4177–4184.