

From calorimetry to thermal risk assessment: γ -Valerolactone production from the hydrogenation of alkyl levulinates

Yanjun Wang, Igor Plazl, Lamiae Vernières-Hassimi, Sébastien Leveneur

▶ To cite this version:

Yanjun Wang, Igor Plazl, Lamiae Vernières-Hassimi, Sébastien Leveneur. From calorimetry to thermal risk assessment: γ -Valerolactone production from the hydrogenation of alkyl levulinates. Process Safety and Environmental Protection, 2020, 144, pp.32-41. 10.1016/j.psep.2020.07.017. hal-03144825

HAL Id: hal-03144825 https://normandie-univ.hal.science/hal-03144825v1

Submitted on 6 Jan 2022

HAL is a multi-disciplinary open access archive for the deposit and dissemination of scientific research documents, whether they are published or not. The documents may come from teaching and research institutions in France or abroad, or from public or private research centers. L'archive ouverte pluridisciplinaire **HAL**, est destinée au dépôt et à la diffusion de documents scientifiques de niveau recherche, publiés ou non, émanant des établissements d'enseignement et de recherche français ou étrangers, des laboratoires publics ou privés.

1	From calorimetry to thermal risk assessment: γ -valerolactone production
2	from the hydrogenation of alkyl levulinates
3	
4	Yanjun Wang ¹ , Igor Plazl ² , Lamiae Vernières-Hassimi ¹ , Sébastien Leveneur ¹ *
5	¹ Normandie Univ, INSA Rouen, UNIROUEN, LSPC, EA4704, 76000 Rouen, France, E-mail :
6	<u>sebastien.leveneur@insa-rouen.fr</u>
7	² Faculty of Chemistry and Chemical Technology, University of Ljubljana, Večna pot 113, 1000
8	Ljubljana, Slovenia

10 Abstract.

11 The use of lignocellulosic biomass as a raw material can sustain the chemical industry. There is a lack of knowledge in kinetics and thermodynamics of some of these processes, making difficult 12 the cost analysis. For instance, the thermodynamic investigation of the hydrogenation of alkyl 13 levulinates to γ -valerolactone (GVL) is seldom. This system is a two-step reaction comprising a 14 hydrogenation and cyclization step. The experimental measurement of the two reaction enthalpies 15 16 is challenging, and a method was developed in this manuscript. The hydrogenation of methyl levulinate (ML) and butyl levulinate (BL) in the GVL solvent was found to be an exothermic step, 17 and the cyclization an endothermic one. The reaction enthalpy for the hydrogenation of ML in the 18 19 GVL solvent, calculated to -53.25 kJ/mol, is higher than the one of BL in the GVL solvent, calculated to -38.66 kJ/mol. The reaction enthalpies for the cyclization step are similar for ML 20 21 and BL system, i.e., +7.00 kJ/mol and +6.50 kJ/mol, respectively. Hence, the hydrogenation step 22 governs the reaction temperature. A thermal risk assessment based on experiments performed under adiabatic condition was done. The thermal risk was found to be medium for this reaction 23 24 system under the operating conditions used in this study.

25

26 Keywords: reaction enthalpies, calorimetry, biomass valorization, thermal risk, kinetic

27 modeling, γ -valerolactone production

28

29 Highlights

31	-	Determination of the reaction enthalpy of the first and second steps for the hydrogenation
32		of methyl and n-butyl levulinates.
33	-	Development of kinetic models for the hydrogenation of methyl and n-butyl levulinates
34		over Ru/C catalyst under adiabatic conditions.
35	-	The thermal risk was evaluated to be medium for the hydrogenation of methyl and n-butyl
36		levulinates.

1. INTRODUCTION

40	The use of biomass as a raw material for the production of chemicals, fuels and materials can be
41	seen as a game-changer in the chemical industry. From an environmental viewpoint, these raw
42	materials are more ecofriendly than fossil raw materials because they are renewable. From a
43	societal and political viewpoint, the use of local biomass could revitalize rural areas and create
44	new jobs (Budzianowski and Postawa, 2016).
45	The choice of biomass raw material is crucial and must respect several criteria, such as:
46	- The cultivation of this biomass should not lead to soil and groundwater pollution.
47	- The biomass should not be used in the alimentary sector.
48	- An optimum synergy between the harvest, transportation and storage should be found.
49	- A total valorization of the biomass must be done.
50	In order to avoid the dilemma of food versus fuel, the use of second-generation biomass as a raw
51	material in the chemical industry should be privileged. Second-generation biomass can be
52	lignocellulosic biomass, agricultural waste, or dedicated non-food crops (miscanthus, switchgrass)
53	on non-agricultural lands.
54	The valorization of lignocellulosic biomass at the industrial scale has considerably increased these
55	recent years (Chandel et al., 2020). One of the main challenges is the pretreatment step to separate
56	lignin, cellulose, and hemicellulose for further upgrading into valuable chemicals, fuels, or
57	materials. One can mention the commercial-scale cellulosic ethanol production plant by GranBio
58	company in Brazil, with a capacity production of 82 million liters per year (GranBio, 2014).
59	Energy cane, straw and sugarcane bagasse can be used as raw materials. These raw materials were

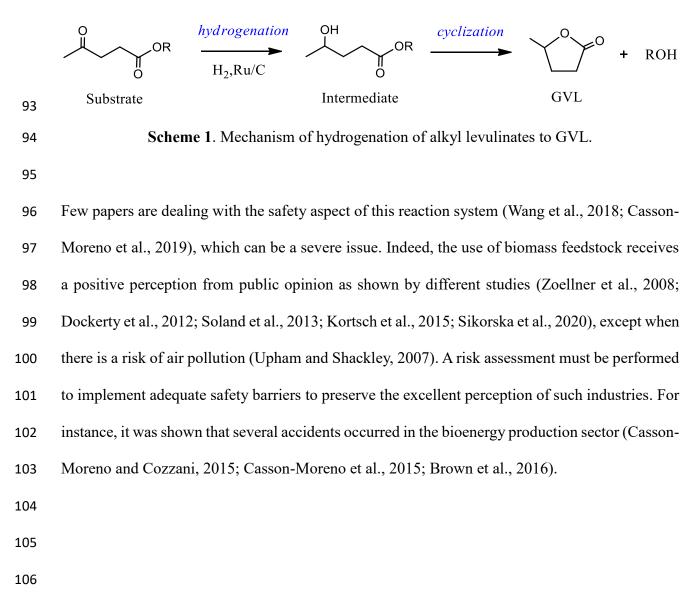
pretreated by steam explosion, and then enzymatic processes were used for hydrolysis and
fermentation steps. Another successful lignocellulosic industrial application is the Borregaad
plant in Sarpsborg (Norway), producing vanillin via the sulfite pulping method (Wong, 2012).
This plant has a production capacity of 250 tonnes per year and used spruce trees as feedstocks
(Borregaard, 2019).

Another promising molecule produced from lignocellulosic biomass and more specifically from 65 66 cellulose and hemicellulose is levulinic acid, which was classified as a top 10 building blocks or platform molecules by the U.S. Department of Energy (Gallezot, 2012). Levulinic acid is 67 industrially produced from the acid hydrolysis of cellulose (Hayes et al., 2005). At the industrial 68 69 scale, GFBiochemicals is the main company to produce this molecule (ca. 10000 tonnes per year) via ATLAS TechnologyTM (Makhubela and Darkwa, 2018; Pulidindi and Kim, 2020). There is 70 also a growing interest to study the production of alkyl levulinates from the alcoholysis of 71 72 cellulose or hemicellulose (Peng et al., 2011; Wu et al., 2012; Ding et al., 2015; An et al., 2017; Di Bitonto et al., 2018). These levulinates are still considered as platform molecules with the 73 74 primary benefits to be less corrosive than levulinic acid.

Further upgrading of levulinic acid or alkyl levulinates is by hydrogenation to γ-valerolactone
(GVL). This molecule is of particular interest because it is also a platform molecule (Yan et al.,
2015). Indeed, GVL can be used as fuel additives and solvents and has excellent potential for
further upgrading to valuable chemicals, materials, and fuels (Bozell et al., 2000; Huber et al.,
2006; Horváth et al., 2008; Bond et al., 2010; Serrano-Ruiz et al., 2010; Alonso et al., 2012; Qi
and Horváth, 2012; Wettstein et al., 2012; Luterbacher et al., 2014; Mellmer et al., 2014; Tukacs
et al., 2015; Rodenas et al., 2018; Sener et al., 2018; Al-Naji et al., 2019)

82

84 The use of molecular hydrogen to produce this molecule from LA or alkyl levulinates is widely studied by different research groups to find the best catalyst (Wright and Palkovits, 2012; Luo et 85 al., 2013; Tang et al., 2014; Dutta et al., 2019; Tanwongwan et al., 2019; Wojciechowska et al., 86 87 2019; Feng et al., 2020), to intensify this process (Bourne et al., 2007; Al-Shaal et al., 2016), or to develop advanced kinetic models (Piskun et al., 2016; Negahdar et al., 2017; Li et al., 2018; 88 Wang et al., 2019; Protsenko et al., 2020). The most common heterogeneous catalyst for this 89 90 reaction is Ru/C. The hydrogenation of LA of alkyl levulinate over Ru/C to GVL is a two-step 91 reaction (scheme 1).



In a previous study, it was shown that hydrogenation of levulinic acid in water solvent could
present a severe risk of thermal runaway according to the operating conditions (Wang et al., 2018)
The assessment of such risk must be done. Indeed, Dakkoune et al. demonstrated that this risk is
responsible for around 25% of the accident in the French chemical plants (Dakkoune et al., 2018)

For quantifying a thermal risk, one needs to calculate/estimate probability and severity parameters 112 113 under adiabatic conditions and in batch mode, i.e., the worst-case scenario (Stoessel, 2008; Leveneur et al., 2016). The knowledge of the Time-to-Maximum Rate under adiabatic conditions 114 115 (TMR_{ad}) parameter can assess the probability of thermal runaway (Stoessel, 2008). This parameter is defined as the time to reach the maximum temperature rate. The adiabatic 116 temperature rise under adiabatic condition (ΔT_{ad}) is a parameter evaluating the severity of the 117 thermal risk. To estimate these thermal risk parameters at different operating conditions, one 118 needs to investigate kinetics (reaction order, rate constants, activation energy...) and 119 thermodynamics (specific heat capacity, reaction enthalpy...) of a chemical system. 120

121 There are several strategies to obtain these parameters. The most widespread approach is to 122 perform some experiments in an adiabatic calorimeter and apply a zero-order approach to estimate 123 TMR_{ad} and ΔT_{ad} . The main drawback of such an approach is that one cannot estimate the values 124 of these parameters at different operating conditions (Vernières-Hassimi et al., 2017).

125

The other issue concerning the determination of these parameters comes from the experimental part. Kinetic models can be developed based on experiments performed under isothermal conditions at process temperatures, and thermodynamic constants could be measured in calorimeter or evaluated via thermodynamic models. However, this approach is not representative of a thermal runaway because one can miss the observation of secondary reactions or other side reactions occurring at higher temperatures, which could worsen the accident (Stoessel, 2008).

The thermal runaway assessment must be done based on experiments performed under adiabatic 132 conditions. For that, there are several calorimeters: ARSST (Marco et al., 2000; Tang et al., 2009; 133 Veedhi and Sawant, 2013; Veedhi et al., 2014; Vernières-Hassimi et al., 2017; Leveneur, 2017; 134 Leveneur et al., 2018; Wang et al., 2018; Shen et al., 2019; Pérez-Sena et al., 2020), VPS2 135 (Delhaye et al., 2007; Wu et al., 2008; Chi et al., 2009; Jhu et al., 2012; Tseng et al., 2012; Liu et 136 al., 2013; Zhang et al., 2017), PhiTecII (Singh, 1993; Sempere et al., 1997; Maestri et al., 2006; 137 138 ReyesValdes et al., 2016; Saha et al., 2018; Sun et al., 2019) and RC1 (Lunghi et al., 2002; Wang et al., 2019; Wang et al., 2020). The main challenge for the gas-liquid-solid system is the mixing 139 140 issue. High-pressurized RC1 Mettler-Toledo can ensure an efficient mixing for the hydrogenation of levulinic acid or alkyl levulinaves over Ru/C. 141

142

In this manuscript, thermal risk assessments of methyl levulinate and butyl levulinate 143 hydrogenation to GVL over Ru/C were conducted. These two alkyl levulinates can be produced 144 from the alcoholysis of cellulose and are less corrosive than GVL. The benefit of the GVL solvent 145 is its low vapor pressure value with temperature, high flash point (96°C), and low melting point 146 (-31°C). GVL is considered a promising solvent (Horváth et al., 2008; Lin et al., 2017; Pokorný 147 et al., 2017; Chew et al., 2020; Liu et al., 2020). In a previous study of our group (Wang et al., 148 2019), it was demonstrated that hydrogenation of these alkyl levulinates in GVL over Ru/C is a 149 two-step reaction, as illustrated by Scheme 1. Some experiments were performed in RC1 Mettler-150 Toledo under isothermal and adiabatic conditions. To the best of our knowledge, the use of 151 adiabatic conditions with such reaction volume is rare in the literature. 152

153

In the first stage, a methodology was developed to experimentally measure the reaction enthalpy
of each reaction step for ML and BL hydrogenation system in GVL. Two different calorimeters
were used for this stage: RC1 calorimeter and Tian-Calvet calorimeter.

In the second stage, kinetic models for both substrates were developed based on experiments in
RC1 under adiabatic conditions. From the estimated kinetic constants and measured
thermodynamic constants, thermal risk assessment was performed.

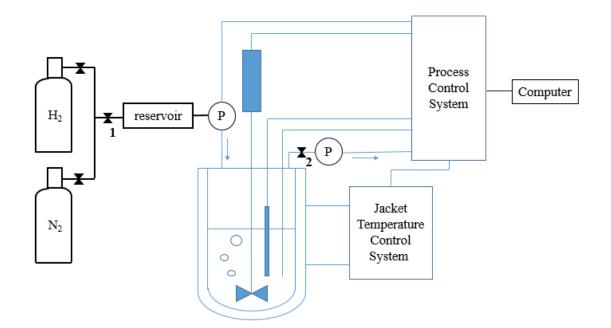
2. EXPERIMENTAL SECTION

2.1 Chemicals

165

Methyl levulinate (wt% \geq 98%) and γ -valerolactone (wt% \geq 99%) were purchased from 166 Sigma-Aldrich. Alfa Aesar provided n-Butyl levulinate (wt%≥98%). Acros Organics supplied 167 furfural (wt% \ge 99%). Alfa Aesar provided Ru/C (5 wt % ruthenium on activated carbon powder, 168 reduced and 50% water wet). Linde supplied H₂ (>99.999%). Acetone (Analytical grade) was 169 bought from VWR. Sulfuric acid (wt% \ge 98%) was obtained from Fisher chemicals. All the 170 chemicals were used without further treatment. 171 172 173 2.2 RC1 experiments 174

Hydrogenation of ML or BL to GVL catalyzed over Ru/C in the GVL solvent was performed in
RC1, which includes pressure system, temperature system and process control system (Fig. 1).
The experiments were performed under isothermal or adiabatic, and isobaric conditions assured
by the process control system and jacket temperature control system. A gas entrainment impeller
was used to ensure efficient gas-liquid mixing.



182

Fig. 1 - RC1 for hydrogenation of ML or BL to GVL.

183

184 2.2.1 Experiments under isothermal conditions

185

At first, an alkyl levulinate solution was introduced to the reactor with the Ru/C catalyst. Then, 186 the sealed reactor was purged with nitrogen three times before increasing temperature in the 187 188 reactor to 130°C. The stirring was stopped, and valve 2 was closed when the reactor temperature reached 130°C. After that, valve 1 was open, and ca. 35 bar of hydrogen was injected into the 189 reactor. When reaching 35 bar in the reactor, valve 1 was closed, and the pressure in the reservoir 190 191 was around 70 bar. In this way, the storage gas in the reservoir was enough to maintain the pressure constant in the reactor during the reaction by the automatic pressure control system. The 192 stirring was fixed to 800 rpm to start the reaction. Under isothermal condition, the jacket 193 temperature control system was set to keep the reaction temperature constant. During the reaction 194 time, no sample was taken to avoid any interferences with the reaction temperature signal. 195

196

198 GC analyzed the initial and final reaction mixture. Table 1 shows the operating conditions for199 both experiments in the RC1 calorimeter.

200

Table 1. Operating conditions for the hydrogenation of alkyl levulinate under isothermal and

202

isobaric conditions in RC1.

	Initial concentration (mol/L)			Catalyst loading in	Temperature	
Levulinates	Substrate	GVL	Alcohol	dry basis (kg/L)	(°C)	Pressure (Bar)
ML	5.15	3.90	0	5.28×10 ⁻³	130	35
BL	2.04	6.79	0	5.43×10 ⁻³	130	35

203

204 2.2.2 Experiments under adiabatic condition

205

The alkyl levulinate solution was introduced into the reactor, followed by a nitrogen purge. The initial reaction temperature was set to 100 °C under adiabatic mode. Experiments were carried out under isobaric conditions at 35 bar. The stirring speed was set at 800 rpm to start the reaction. No samples were withdrawn during adiabatic experiments. Table 2 shows the operating conditions for both experiments in the RC1 calorimeter under adiabatic conditions.

Table 2. Operating conditions for the hydrogenation of alkyl levulinates under adiabatic and

212

isobaric conditions in RC1.

	Initial cor	ncentrati	on (mol/L)	Catalyst loading in	Initial	
	Substrate	GVL	Alcohol	dry basis (kg/L)	temperature (°C)	Pressure (Bar)
ML	4.64	3.69	0	5.42×10 ⁻³	100	35
BL	4.28	1.81	0	5.43×10 ⁻³	100	35

214 **2.3 C80 experiments**

215

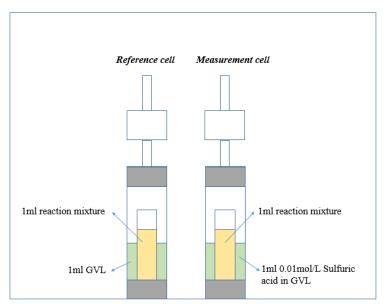
216 Cyclization experiments were performed in the Tian-Calvet calorimeter C80 (Fig. 2) (Zheng et al., 2016). The calorimeter C80 is a differential calorimeter operating under isothermal condition 217 and requires a small amount of reaction mixture (1g). To only measure the heat flow rate due to 218 219 reaction 2, solutions with a high concentration of intermediates were prepared. For that, the RC1 calorimeter was used, and the reaction was stopped before the full conversion of the intermediate 220 to GVL. Then, the solution was filtered to remove the heterogeneous catalyst. The solutions were 221 stored in a fridge to quench the cyclization reaction. Table 3 shows the operating conditions for 222 experiments in the C80. 223

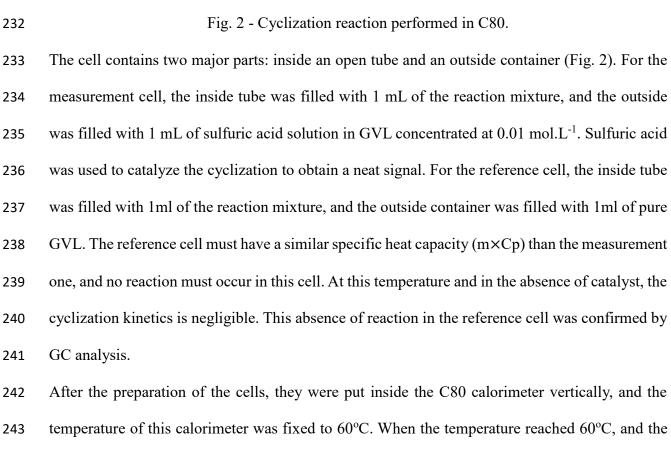
224

Hastelloy cells were used: one reference cell and one measurement cell. The temperature and heat flow rate was monitored during the experiments. For this study, the experiments were performed at 60°C to avoid liquid evaporation and cyclization reaction in the reference cell.

Table 3. Operating conditions for the ring closure experiments in C80 under isothermal conditions for the inside tube.

	Initial c	oncentration	Temperature (°C)	
	Substrate	GVL	Intermediate	
ML	0	7.80	1.70	60
BL	0.17	9.01	0.33	60





heat flow rate was stable, the calorimeter started to rotate continuously. When this rotating process
started, the liquids in the inside tube and outside container were mixed, and the reaction started.
After ca. 3h reaction, the rotating was stopped, and the calorimeter was cooled down. A GC
analysis was carried out on the initial and final reaction mixture from the reference and
measurement cells.

249 **2.4 Analytical section**

250

The concentration of substrates (ML, BL), intermediates (MHP, BHP), and GVL was quantified 251 by GC-FID analysis. Samples were filtered and diluted with acetone. Furfural was used as an 252 internal standard for quantification. Bruker Scion GC436 gas chromatography (GC) equipped 253 with an FID detector (flame ionization detector), an autosampler, and a capillary column (Rxi-254 5ms, 30 m \times 0.32 mm internal diameter \times 0.25 µm film thickness) were used. Helium (99.99%) 255 was used as carrier gas at a constant flow rate of 1.2 mL.min⁻¹. The temperature of the injector 256 and the detector was set at 270 °C. The oven temperature was programmed as 35 °C (3 min)-257 15 °C.min⁻¹-300°C. The injection volume was 5 µL, and the split ratio was 30:1. The standard 258 deviation of analytical measurement was found to be lower than 0.70% indicating the high 259 repeatability of the analysis. 260

3. RESULTS AND DISCUSSION

263 **3.1 Determination of reaction enthalpies**

264

The mechanism for hydrogenation of alkyl levulinates to GVL is a two-step reaction (Scheme 1). The first step is hydrogenation of the carbonyl group to the intermediate (MHP or BHP). The second step is the cyclization of the intermediate to GVL. Based on this mechanism, one needs to evaluate/measure the two reaction enthalpies. In this study, both reaction enthalpies were calculated. GVL was used as a solvent for these experiments because BL and ML are soluble in GVL (Wang et al., 2019). The other benefit of GVL is its low vapor pressure value, e.g., 9.21×10⁻

⁴ bar at 92.11°C, allowing to work at higher temperatures (Pokorny et al., 2017).

272

The reaction enthalpies $\Delta H_{R,1}$ was defined as the amount of energy released/consumed by the hydrogenation reaction per mole of alkyl levulinate consumed, and $\Delta H_{R,2}$ as the amount of energy released/consumed by the cyclization reaction per mole of GVL produced. The heat release in RC1 (Q_{RC1}) includes the heat release from step 1 (Q_1) and step 2 (Q_2) as these two steps occur consecutively. In calorimeter C80, it is possible to measure only the heat of reaction 2 in the absence of hydrogen and Ru/C catalyst. The energy equations are shown below:

$$Q_{RC1} = \int_{t=0}^{t} (-R_1 \times V \times \Delta H_1 - R_2 \times V \times \Delta H_2) \, dt = Q_1 + Q_2 \tag{1}$$

$$Q_{C80} = \int_{t=0}^{t} (-R_2 \times V \times \Delta H_2) \, dt = Q_2$$
⁽²⁾

where, Q_1 and Q_2 represent the heat of reactions 1 and 2, respectively; R_1 and R_2 represent the reaction rates 1 and 2; ΔH_1 and ΔH_2 represent the reaction enthalpies 1 and 2, respectively.

281

282

284 Instead of measuring the reaction rates, one can consider the material balance for the substrate:

$$n_{Subs,0} = n_{Subs}(t) + n_{Int}(t) + n_{GVL}(t) - n_{GVL,0}$$
(3)

285 The heat release from step 1 (Q_1) depends on the first reaction enthalpy and mole conversion of

substrate ML or BL (Eq. 4). The heat release of Q_2 depends on the second reaction enthalpy and

287 conversion of the intermediate to GVL (Eq. 5).

$$Q_1 = -(n_{Subs,0} - n_{Subs,final}) \times \Delta H_{R,1}$$
(4)

$$Q_2 = + \left(n_{GVL,0} - n_{GVL,final} \right) \times \Delta H_{R,2}$$
⁽⁵⁾

From Eqs (1) and (2), one can obtain the equations for the calculation of reaction enthalpy:

$$\Delta H_{R,2} = \frac{+Q_{C80}}{n_{GVL,0} - n_{GVL,final}}$$
(6)

$$\Delta H_{R,1} = \frac{Q_{RC1} - (n_{GVL,0} - n_{GVL,final}) \times \Delta H_{R,2}}{-(n_{Subs,0} - n_{Subs,final})}$$
(7)

289

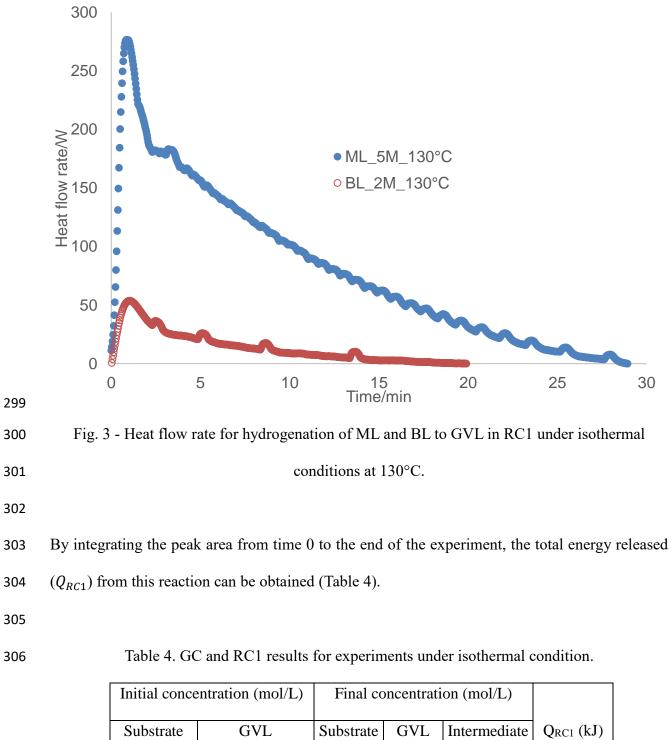
As in C80 experiment, only step 2 occurs so the reaction enthalpy for the second step $(\Delta H_{R,2})$ can be calculated firstly. Then by using the value of $\Delta H_{R,2}$, the reaction enthalpy for the first reaction $(\Delta H_{R,1})$ can be obtained.

293

294 **3.1.1 RC1 results**

Fig. 3 shows the evolution of the heat flow rate released by the reactions for the hydrogenation of

ML and BL under isothermal conditions at 130°C. The time zero was set when the stirring wasstarted.



	Substrate	GVL	Substrate	GVL	Intermediate	Q _{RC1} (kJ)
ML	5.15	3.9	0.00	5.16	3.40	+158.26
BL	2.04	6.79	0.44	7.26	0.79	+34.187

The reaction mixture before and after experiments were analyzed by GC (Table 4). From the material balance analysis, no side reactions were noticed. The conversion of ML was total but not the conversion of MHP to GVL. One can notice that the kinetics for the BL system was slower. Globally, these reaction systems are exothermic, and the total energy released per GVL produced by the ML system is higher than for the BL system in absolute value (Table 6).

315

316 **3.1.2 C80 results**

Before the C80 rotation in measurement cell, the reaction mixture in the open tube comprised substrates, intermediates, alcohols and GVL; and the outside container comprised GVL and sulfuric acid to catalyze the cyclization reaction. The time zero is when the C80 starts to rotate. The cyclization reaction is endothermic as illustrated by Fig. 4.

321

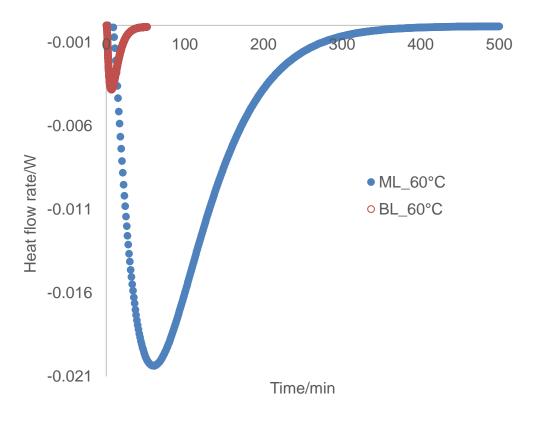


Fig. 4 - Heat flow rate profiles for the cyclization reaction of MHP and BHP in C80 at 60°C.

324

By integrating the heat flow rate peak, the total energy absorbed by the reaction can be calculated.Table 5 shows the results of the C80 calorimeter.

327

Table 5. GC and C80 experiments.

	Initial co	ion (mol/L)	Final concentration (mol/L)			Q _{C80} (kJ)	
	Substrate	GVL	Intermediate	Substrate	GVL	Intermediate	
ML	0.00	7.80	1.70	0.00	8.99	0.41	-0.018
BL	0.17	9.01	0.33	0.17	9.48	0.03	-0.004

328

From Table 5, one can notice that the energy absorbed by the second reaction is slightly higherfor the MHP cyclization than for the BHP cyclization. The reaction enthalpy 2 for ML system is

+7 kJ/mol, and for BL system is +6.5 kJ/mol.

332 From Eq. (7), one can find that the values of reaction enthalpy 1 for ML is -53.25 kJ/mol and -

333 38.66 kJ/mol for BL. Table 6 summarizes the different reaction enthalpy.

334

One can conclude that reaction 1, i.e., hydrogenation, governs the reaction temperature of this system. The hydrogenation enthalpy for the ML system is higher than the one for the BL system. This observation shows that the substituent plays a role not only on the kinetics (Wang et al., 2019) but also on the thermodynamics.

339

340

Table 6. Reaction enthalpies for each step in the GVL solvent.

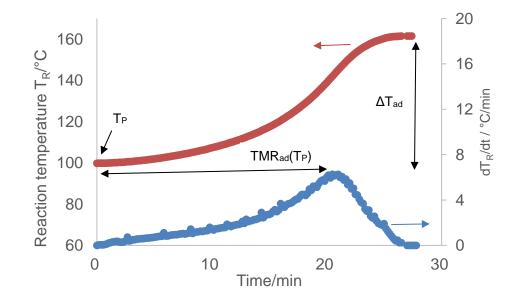
	ML	BL
$\Delta H_{R,1}$	-53.25 kJ/mol	-38.66 kJ/mol
$\Delta H_{R,2}$	+7.00 kJ/mol	+6.50 kJ/mol

341

343 **3.2 Thermal risk assessment**

The aim of this section is not to develop a detailed kinetic model based on adiabatic experiments but to calculate various thermal risk parameters such as T_{D24} , T_{D8} , $TMR_{ad}(Tp)$, and ΔT_{ad} as accurately as possible instead of the zero-order model (Vernières-Hassimi et al., 2017).

The parameter TMR_{ad}(Tp) is the time to reach the maximum rate from the initial temperature Tp, and is obtained from the derivative of the reaction temperature. The parameters T_{D24} and T_{D8} are the initial temperatures to get TMR_{ad} of 24 and 8 hours, respectively. The parameter ΔT_{ad} corresponds to the difference between the final and initial temperatures. For the sake of clarity, Fig. 5 illustrates the values of these parameters.



352



Fig. 5 – Thermal risk parameters under adiabatic conditions.

As already noted, it is the hydrogenation reaction that determines the reaction temperature, since the second enthalpy of the reaction is very low. Therefore, this second reaction can be neglected for the kinetic model under adiabatic conditions, and the reaction rate takes the following form:

357
$$R_1 = k_1 \times [Substrate]_{liq} \times P_{H_2} \times \omega_{Cat.}$$
(8)

As it was observed in the previous study of our group (Wang et al., 2019), the kinetics of hydrogen mass transfer is faster than the ones of the chemical reaction. Hence, the concentration of hydrogen in the bulk liquid phase is assumed to be the same as the one at the gas-liquid interface. The material balance equations for substrate and intermediate in the autoclave are then simply represented as:

$$363 \quad \frac{d[substrate]}{dt} = -R_1 \tag{9}$$

$$364 \quad \frac{d[intermediate]}{dt} = R_1 \tag{10}$$

365 while the heat balance equation for the liquid phase is:

$$366 \quad \frac{\mathrm{dT}_R}{\mathrm{dt}} = \frac{-R_1 \times \Delta H_{R1} \times V}{m_R \times C_{PR} + m_{insert} \times C_{pinsert}} \tag{11}$$

367

368 The term $m_R \times C_{PR}$ was evaluated by $m_R \times \left(w_{subs,0} \times Cp_{subs}(T_R) + w_{GVL,0} \times Cp_{GVL}(T_R) \right)$, 369 where $w_{subs,0}$ and $w_{GVL,0}$ are the initial mass fraction of the substrates and GVL. The variation of 370 the specific heat capacity with temperature was taken into account. According to the manufacturer, 371 the term heat capacity of the insert is 52 J/K.

372

A modified Arrhenius equation was used to decrease the correlation between the pre-exponentialfactor and activation energy:

375
$$k_1(T) = k_1(T_{Ref}) \times exp\left(\frac{-Ea}{R} \times \left(\frac{1}{T} - \frac{1}{T_{Ref}}\right)\right)$$
 (12)

As mentioned, reaction temperatures and the hydrogen pressures in the autoclave were monitoredonline during the hydrogenation process.

Based on the standard least-squares method, the predictions of developed model equations (Eqs 8-12) with appropriate boundary conditions were then fitted to the online measured reaction temperature, where the rate constants at a reference temperature (T_{ref}) and activation energies served as fitting parameters.

382

The software ModEst was used to estimate the kinetic constant of the first reaction for the ML and BL system (Haario, 1994). ODESSA, which uses the backward difference method, solved the ordinary differential equations. A Levenberg-Marquardt algorithm was used to optimize the objective function, defined as

387
$$\omega = \sum_{i} (y_i - \hat{y}_i)^2$$
 (13)

388 where, y_i is the experimental reaction temperature value and \hat{y}_i is the simulated one. 389

Fig. 6 shows the fit of the model to the experimental temperature. One can conclude that the model can predict the temperature evolution. Table 7 displays the values of the estimated parameters and the standard deviation. The values of the standard deviation are very low. However, there is a strong correlation between the rate constant at 130°C and the activation energy, i.e., 0.992. This strong correlation might be due to the simplified kinetic model used.

Table 7. Estimated kinetic constants and standard deviation at T_{Ref} =130°C for the ML system.

	Units	Estimated parameters	Relative standard deviation (%)
$k_1(T_{Ref})$	L/(bar.kg_dry basis_cat.s)	0.535×10 ⁻⁰⁸	0.7
Ea1	J/mol	$0.822 \times 10^{+05}$	0.6

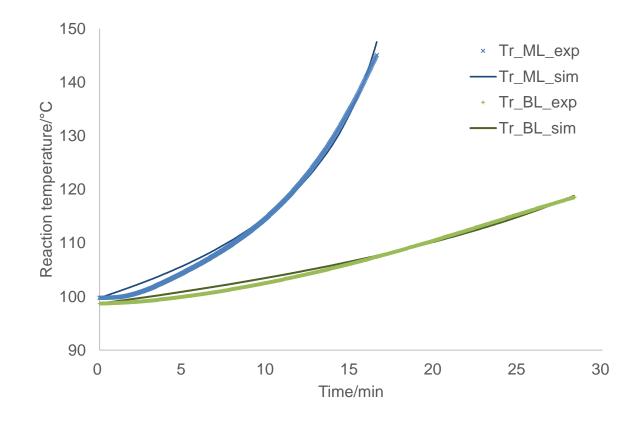
The coefficient of determination was found to be equal to 98.92% for the modeling of BL hydrogenation under adiabatic mode. Fig. 6 shows the fit of the model to the experimental temperature. One can conclude that the model can predict the temperature evolution. Table 8 displays the values of the estimated parameters and the standard deviation. The values of the standard deviation are very low. However, there is a strong correlation between the rate constant at 130°C and the activation energy, i.e., 0.998.

403 Table 8. Estimated kinetic constants and standard deviation at T_{Ref} =130°C for the BL system.

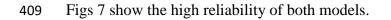
	Units	Estimated parameters	Relative standard deviation (%)
k ₁ (T _{Ref})	L/(bar.kg_dry basis_cat.s)	0.350×10 ⁻⁰⁸	2.3
Ea ₁	J/mol	$0.857 \times 10^{+05}$	1.3

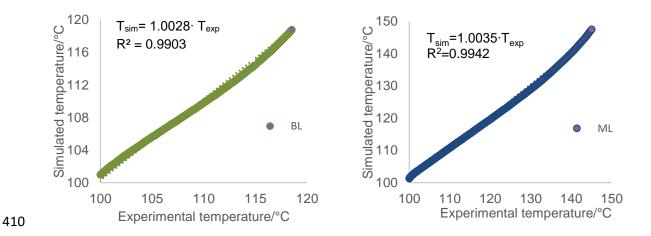
404

405



408 Fig. 6 - Temperature profiles for the hydrogenation of BL and ML under adiabatic conditions.





411 Fig. 7 - Overall parity plots of experimental temperature versus simulated temperatures for BL

412

and ML systems.

One can notice that the kinetics of ML hydrogenation is faster than BL hydrogenation, as it was
demonstrated in previous articles (Negahdar et al., 2017; Wang et al., 2019). Based on this model,
it is possible to estimate different thermal risk parameters under the same operating conditions as
described in Table 9.

418

Table 9. Thermal risk parameters for the hydrogenation of ML and BL.

	T _{D24} (°C)	T _{D8} (°C)	TMR _{ad} (100°C) (hrs)	ΔT_{ad} (°C)
Hydrogenation of ML	49	62	0.55	66
Hydrogenation of BL	60	74	1.20	47

419

By using the criteria defined in the article by Wang et al. (2018), both reaction systems present a medium thermal risk with the operating conditions of Table 2. Even if for BL system, the TMR_{ad}(100°C) value gives a probable risk and ΔT_{ad} value gives a medium severity, one should keep in mind that this reaction system is under hydrogen pressure.

Further information can be provided by calculating the values of T_{D24} and T_{D8} . These parameters represent the initial temperature under adiabatic mode to reach the fastest temperature rate in 24 hours and 8 hours. One should notice that the values of these parameters are lower than 100°C. The classical temperature for this reaction system can be up to 160°C under isothermal conditions. Hence, safety barriers, such as an additional cooling system, must be added in the case of thermal runaway.

431 **4. CONCLUSIONS**

In this study, thermal risk assessment for the production of γ-valerolactone (GVL) from the
hydrogenation of methyl levulinate (ML) and butyl levulinate (BL) over Ru/C was carried out.
To achieve this goal, the reaction enthalpies were measured, and kinetic models were developed
based on experiments performed under adiabatic conditions. For that, two types of calorimeters
were used: Mettler Toledo RC1 and Setaram Tian-Calvet C80.

Hydrogenation of alkyl levulinates over Ru/C is a two-step reaction: hydrogenation and cyclization. It was experimentally found that the overall reaction is exothermic. The hydrogenation reaction enthalpy was calculated to be -53.25 kJ/mol for the ML hydrogenation and -38.66 kJ/mol for the BL hydrogenation. These values confirm the exothermic behavior of the first reaction step. The cyclization reaction enthalpy was measured to be +7 kJ/mol for the ML system and +6.5 kJ/mol for the BL system. These values show that this second reaction step is endothermic, and it is negligible compared to the hydrogenation step.

Adiabatic experiments in RC1 calorimeter were performed with the following operating conditions: initial substrate concentration of ca. 4.5 mol/L, dry basis catalyst loading of 5.4×10^{-3} kg/L, and initial reaction temperature of 100°C. It was found that the thermal risk for both systems can be considered as a medium for such operating conditions based on TMR_{ad} and Δ T_{ad}. Safety barriers must be implemented for such a reaction system to decrease the risk of thermal runaway. A further investigation is to evaluate the optimum operating conditions to find a compromise between safety and productivity.

452 ACKNOWLEDGEMENTS

This study has been done in the framework of Task 2: "Green process: 2nd generation of biomass" 453 of AMED project. The authors thank the AMED project. The AMED project has been funded with 454 the support from the European Union with the European Regional Development Fund (ERDF) 455 and from the Regional Council of Normandie. The China Scholarship Council: Cooperation 456 Program with the UTs and INSAs (France) is thanked by the authors. The authors also thank the 457 PHC program Proteus "Process intensification in the production of 2nd generation platform 458 molecules" (41657WB). The authors thank Jean-Pierre Hébert for his huge help for the 459 experimental part with the Mettler Toledo RC1. 460

462 NOMENCLATURE

C_P	Specific heat-capacity [J/(kg.K)]
Ea	Activation energy [J/mol]
ΔH_R	Reaction enthalpy [J/mol]
k	Rate constant
\mathbf{V}_{liq}	Volume of liquid [L]
Minsert	Insert mass [kg]
Р	Pressure [bar]
R	Gas constant [J/(K.mol)]
\mathbb{R}^2	Coefficient of determination [%]
ΔT_{ad}	Adiabatic temperature rise [°C]
T _R	Temperature of the reaction mixture [°C]
T _{Ref}	Reference temperature [°C]
R _i	reaction rate <i>i</i> [mol/(L.s)]
Wi	weight percent
yi	experimental observable
\overline{y}	mean value of the experimental observables
\hat{y}_{i}	observable simulated by the model

464	Greek letters	
	ω	Objective function
	$\omega_{Cat.}$	catalyst loading [kg/L]
465		
466		
467		

468 Subscripts and superscripts

Ref	reference
*	interfacial value

470 Abbreviations

BL	butyl levulinate
BHP	n-butyl 4-hydroxypentanoate
GVL	γ-valerolactone
ML	methyl levulinate
MHP	methyl 4-hydroxypentanoate
ROH	co-product of the second reaction (methanol or butanol)
TMR _{ad}	Time-to-maximum rate under adiabatic conditions at T _P [hrs]

474 **REFERENCES**

- 475 Al-Naji, M., Puértolas, B., Kumru, B., Cruz, D., Bäumel, M., Schmidt, B.V.K.J., Tarakina, N.V.,
- 476 Pérez-Ramírez, J., 2019. Sustainable continuous flow valorization of γ-valerolactone with
- 477 trioxane to α -methylene- γ -valerolactone over basic beta zeolites. ChemSusChem 12, 2628–2636.
- 478 https://doi.org/10.1002/cssc.201900418
- 479 Alonso, D.M., Wettstein, S.G., Mellmer, M.A., Gurbuz, E.I., Dumesic, J.A., 2012. Integrated
- 480 conversion of hemicellulose and cellulose from lignocellulosic biomass. Energy Environ. Sci. 6,
- 481 76–80. https://doi.org/10.1039/C2EE23617F
- 482 Al-Shaal, M.G., Calin, M., Delidovich, I., Palkovits, R., 2016. Microwave-assisted reduction of
- 483 levulinic acid with alcohols producing γ -valerolactone in the presence of a Ru/C catalyst. Catal.
- 484 Commun. 75, 65–68. https://doi.org/10.1016/j.catcom.2015.12.001
- 485 An, R., Xu, G., Chang, C., Bai, J., Fang, S., 2017. Efficient one-pot synthesis of n-butyl levulinate
- 486 from carbohydrates catalyzed by Fe₂(SO₄)₃. J. Energy Chem. 26, 556–563.
- 487 https://doi.org/10.1016/j.jechem.2016.11.015
- 488 Bollyn, M., 2006. DMSO can be more than a solvent: thermal analysis of its chemical interactions
- 489 with certain chemicals at different process stages. Org. Process Res. Dev. 10, 1299–1312.
- 490 https://doi.org/10.1021/op060158p
- 491 Bond, J.Q., Alonso, D.M., Wang, D., West, R.M., Dumesic, J.A., 2010. Integrated catalytic
- 492 conversion of γ -valerolactone to liquid alkenes for transportation fuels. Science 327, 1110–1114.
- 493 <u>https://doi.org/10.1126/science.1184362</u>
- 494 Borregaard, 2019. Capacity increase for bio-based vanillin.
 495 <u>https://www.borregaard.com/News/Capacity-increase-for-bio-based-vanillin</u> (accessed 3 July
 496 2020).
- 497 Bourne, R.A., Stevens, J.G., Ke, J., Poliakoff, M., 2007. Maximising opportunities in supercritical
- 498 chemistry: the continuous conversion of levulinic acid to γ -valerolactone in CO₂. Chem.

- 499 Commun. 4632–4634. https://doi.org/10.1039/B708754C
- 500 Bozell, J.J., Moens, L., Elliott, D.C., Wang, Y., Neuenscwander, G.G., Fitzpatrick, S.W., Bilski,
- 501 R.J., Jarnefeld, J.L., 2000. Production of levulinic acid and use as a platform chemical for derived
- 502 products. Resour. Conserv. Recy. 28, 227–239. https://doi.org/10.1016/S0921-3449(99)00047-6
- 503 Brown, D.B., Ironside, M.D., Shaw, S.M., 2016. Safety notables: Information from the literature.
- 504 Org. Process Res. Dev. 20, 575–582. https://doi.org/10.1021/acs.oprd.6b00013
- 505 Budzianowski, W.M., Postawa, K., 2016. Total Chain Integration of sustainable biorefinery
- 506 systems. Appl. Energy 184, 1432–1446. https://doi.org/10.1016/j.apenergy.2016.06.050
- 507 Casson Moreno, V., Cozzani, V., 2015. Major accident hazard in bioenergy production. J. Loss
- 508 Prevent. Proc. 35, 135–144. https://doi.org/10.1016/j.jlp.2015.04.004
- 509 Casson Moreno, V., Garbetti, A.L., Leveneur, S., Antonioni, G., 2019. A consequences-based
- approach for the selection of relevant accident scenarios in emerging technologies. Saf. Sci. 112,
- 511 142–151. https://doi.org/10.1016/j.ssci.2018.10.024
- 512 Casson Moreno, V., Papasidero, S., Scarponi, G.E., Guglielmi, D., Cozzani, V., 2016. Analysis
- 513 of accidents in biogas production and upgrading. Renew. Energy 96, 1127–1134.
- 514 https://doi.org/10.1016/j.renene.2015.10.017
- 515 Chandel, A.K., Garlapati, V.K., Kumar, S.P.J., Hans, M., Singh, A.K., Kumar, S., n.d. The role
- of renewable chemicals and biofuels in building a bioeconomy. Biofuel Bioprod. Biorefin. n/a.
- 517 https://doi.org/10.1002/bbb.2104
- 518 Chew, A.K., Walker, T.W., Shen, Z., Demir, B., Witteman, L., Euclide, J., Huber, G.W.,
- 519 Dumesic, J.A., Van Lehn, R.C., 2020. Effect of mixed-solvent environments on the selectivity of
- 520 acid-catalyzed dehydration reactions. ACS Catal. 10, 1679–1691.
- 521 https://doi.org/10.1021/acscatal.9b03460
- 522 Chi, J.-H., Wu, S.-H., Shu, C.-M., 2009. Thermal explosion analysis of methyl ethyl ketone
- 523 peroxide by non-isothermal and isothermal calorimetric applications. J. Hazard. Mater. 171,

- 524 1145–1149. https://doi.org/10.1016/j.jhazmat.2009.06.125
- 525 Dakkoune, A., Vernières-Hassimi, L., Leveneur, S., Lefebvre, D., Estel, L., 2018. Risk analysis
- 526 of French chemical industry. Saf. Sci. 105, 77–85. https://doi.org/10.1016/j.ssci.2018.02.003
- 527 Delhaye, L., Stevens, C., Merschaert, A., Delbeke, P., Briône, W., Tilstam, U., Borghese, A.,
- 528 Geldhof, G., Diker, K., Dubois, A., Barberis, M., Casarubios, L., 2007. Development of a scalable
- 529 process for the synthesis of trans-2-methylcyclopropanecarboxylic acid. Org. Process Res. Dev.
- 530 11, 1104–1111. https://doi.org/10.1021/op600275g
- di Bitonto, L., Antonopoulou, G., Braguglia, C., Campanale, C., Gallipoli, A., Lyberatos, G.,
- 532 Ntaikou, I., Pastore, C., 2018. Lewis-Brønsted acid catalysed ethanolysis of the organic fraction
- of municipal solid waste for efficient production of biofuels. Bioresour. Technol. 266, 297–305.
- 534 https://doi.org/10.1016/j.biortech.2018.06.110
- 535 Ding, D., Xi, J., Wang, J., Liu, X., Lu, G., Wang, Y., 2015. Production of methyl levulinate from
- 536 cellulose: selectivity and mechanism study. Green Chem. 17, 4037–4044.
- 537 https://doi.org/10.1039/C5GC00440C
- 538 Dockerty, T., Appleton, K., Lovett, A., 2012. Public opinion on energy crops in the landscape:
- considerations for the expansion of renewable energy from biomass. J. Environ. Plan. Manag. 55,
- 540 1134–1158. https://doi.org/10.1080/09640568.2011.636966
- 541 Dong, Z., Chen, L., Ma, Y., Peng, H., Chen, W., 2018. Adiabatic correction for the esterification
- of acetic anhydride by methanol via accurate kinetics. Chin. J. Chem. Eng. 26, 1954–1959.
- 543 https://doi.org/10.1016/j.cjche.2017.10.005
- 544 Dutta, S., Yu, I.K.M., Tsang, D.C.W., Ng, Y.H., Ok, Y.S., Sherwood, J., Clark, J.H., 2019. Green
- 545 synthesis of gamma-valerolactone (GVL) through hydrogenation of biomass-derived levulinic
- 546 acid using non-noble metal catalysts: A critical review. Chem. Eng. J. 372, 992-1006.
- 547 https://doi.org/10.1016/j.cej.2019.04.199
- 548 Feng, X., Tian, Y., Xiao, L., Wu, W., 2020. Fe–Mo₂C: A magnetically recoverable catalyst for

- 549 hydrogenation of ethyl levulinate into γ-valerolactone. Catal Lett.
 550 https://doi.org/10.1007/s10562-020-03124-z
- 551 Gallezot, P., 2012. Conversion of biomass to selected chemical products. Chem. Soc. Rev. 41,
- 552 1538–1558. https://doi.org/10.1039/C1CS15147A
- 553 Gigante, L., Lunghi, A., Martinelli, S., Cardillo, P., Picello, L., Bortolaso, R., Galvagni, M., Rota,
- 554 R., 2003. Calorimetric approach and simulation for scale-up of a Friedel–Crafts reaction. Org.
- 555 Process Res. Dev. 7, 1079–1082. https://doi.org/10.1021/op030043a
- 556 Girgis, M.J., Kiss, K., Ziltener, C.A., Prashad, M., Har, D., Yoskowitz, R.S., Basso, B., Repic,
- 557 O., Blacklock, T.J., Landau, R.N., 1997. Kinetic and calorimetric considerations in the scale-up
- of the catalytic reduction of a substituted nitrobenzene. Org. Process Res. Dev. 1, 339–349.
- 559 https://doi.org/10.1021/op970015q
- 560 Golikova, A., Tsvetov, N., Samarov, A., Toikka, M., Zvereva, I., Trofimova, M., Toikka, A.,
- 561 2020. Excess enthalpies and heat of esterification reaction in ethanol+acetic acid+ethyl
- 562 acetate + water system at 313.15 K. J. Therm. Anal. Calorim. 139, 1301–1307.
- 563 https://doi.org/10.1007/s10973-019-08488-y
- 564 GranBio, 2014. GranBio begins producing second-generation ethanol. <u>http://news.bio-</u>
- 565 <u>based.eu/granbio-begins-producing-second-generation-ethanol/</u> (accessed 3 July 2020).
- 566 Haario, H., 2001. MODEST-User's Guide, in: Profmath Oy, Helsinki.
- 567 Hayes, D. J., Fitzpatrick, S., Hayes, M. H. B, Ross, J. R. H., 2005. The Biofine Process -
- 568 Production of Levulinic Acid, Furfural, and Formic Acid from Lignocellulosic Feedstocks, in
- 569 Biorefineries-Industrial Processes and Products: Status Quo and Future Directions, in: Kamm, B.,
- 570 Gruber, P. R., Kamm, M. (Eds.), Wiley-VCH Verlag GmbH, Weinheim.
- 571 Hoffmann, W., Kang, Y., Mitchell, J.C., Snowden, M.J., 2007. Kinetic data by nonisothermal
- 572 reaction calorimetry: a model-assisted calorimetric evaluation. Org. Process Res. Dev. 11, 25–
- 573 29. https://doi.org/10.1021/op060144j

- Horváth, I.T., Mehdi, H., Fábos, V., Boda, L., Mika, L.T., 2008. γ-valerolactone—a sustainable
 liquid for energy and carbon-based chemicals. Green Chem. 10, 238–242.
 https://doi.org/10.1039/B712863K
- 577 Huber, G.W., Iborra, S., Corma, A., 2006. Synthesis of transportation fuels from biomass:
- 578 chemistry, catalysts, and engineering. Chem. Rev. 106, 4044–4098.
 579 https://doi.org/10.1021/cr068360d
- Jhu, C.-Y., Wang, Y.-W., Wen, C.-Y., Shu, C.-M., 2012. Thermal runaway potential of LiCoO₂
- and $Li(Ni1/3Co1/3Mn1/3)O_2$ batteries determined with adiabatic calorimetry methodology.
- 582 Applied Energy, Clean Energy for Future Generations 100, 127–131.
 583 https://doi.org/10.1016/j.apenergy.2012.05.064
- Kortsch, T., Hildebrand, J., Schweizer-Ries, P., 2015. Acceptance of biomass plants Results of
 a longitudinal study in the bioenergy-region Altmark. Renew. Energy 83, 690–697.
- 586 https://doi.org/10.1016/j.renene.2015.04.059
- Leveneur, S., 2017. Thermal safety assessment through the concept of structure–reactivity:
 application to vegetable oil valorization. Org. Process Res. Dev. 21, 543–550.
 https://doi.org/10.1021/acs.oprd.6b00405
- 590 Leveneur, S., Pinchard, M., Rimbault, A., Safdari Shadloo, M., Meyer, T., 2018. Parameters
- affecting thermal risk through a kinetic model under adiabatic condition: Application to liquid-
- 592 liquid reaction system. Thermochim. Acta 666, 10–17. https://doi.org/10.1016/j.tca.2018.05.024
- 593 Leveneur, S., Vernieres-Hassimi, L., Salmi, T., 2016. Mass & energy balances coupling in
- chemical reactors for a better understanding of thermal safety. Educ. Chem. Eng. 16, 17–28.
- 595 https://doi.org/10.1016/j.ece.2016.06.002
- 596 Li, F., Li, Z., France, L.J., Mu, J., Song, C., Chen, Y., Jiang, L., Long, J., Li, X., 2018. Highly
- 597 efficient transfer hydrogenation of levulinate esters to γ -valerolactone over basic zirconium
- 598 carbonate. Ind. Eng. Chem. Res. 57, 10126–10136. https://doi.org/10.1021/acs.iecr.8b00712

- Lin, H., Chen, J., Zhao, Y., Wang, S., 2017. Conversion of C5 carbohydrates into furfural
 catalyzed by so3h-functionalized ionic liquid in renewable γ-valerolactone. Energ. Fuels 31,
 3929–3934. https://doi.org/10.1021/acs.energyfuels.6b01975
- Liu, C., Wei, M., Wang, J., Xu, J., Jiang, J., Wang, K., 2020. Facile directional conversion of
- 603 cellulose and bamboo meal wastes over low-cost sulfate and polar aprotic solvent. ACS
- 604 Sustainable Chem. Eng. 8, 5776–5786. https://doi.org/10.1021/acssuschemeng.0c01280
- Liu, S.H., Hou, H.Y., Chen, J.W., Weng, S.Y., Lin, Y.C., Shu, C.M., 2013. Effects of thermal
- runaway hazard for three organic peroxides conducted by acids and alkalines with DSC, VSP2,
- and TAM III. Thermochim. Acta 566, 226–232. https://doi.org/10.1016/j.tca.2013.05.029
- Lunghi, A., Alós, M.A., Gigante, L., Feixas, J., Sironi, E., Feliu, J.A., Cardillo, P., 2002.
- 609 Identification of the decomposition products in an industrial nitration process under thermal
- runaway conditions. Org. Process Res. Dev. 6, 926–932. https://doi.org/10.1021/op0255884
- Luo, W., Deka, U., Beale, A.M., van Eck, E.R.H., Bruijnincx, P.C.A., Weckhuysen, B.M., 2013.
- 612 Ruthenium-catalyzed hydrogenation of levulinic acid: Influence of the support and solvent on
- 613 catalyst selectivity and stability. J. Catal. 301, 175–186.
- 614 https://doi.org/10.1016/j.jcat.2013.02.003
- Luterbacher, J.S., Rand, J.M., Alonso, D.M., Han, J., Youngquist, J.T., Maravelias, C.T., Pfleger,
- B.F., Dumesic, J.A., 2014. Nonenzymatic sugar production from biomass using biomass-derived
- 617 γ-valerolactone. Science 343, 277–280. https://doi.org/10.1126/science.1246748
- 618 Maestri, F., Re Dionigi, L., Rota, R., Gigante, L., Lunghi, A., Cardillo, P., 2006. Safe and
- 619 productive operation of homogeneous semibatch reactors. II. The nitration of N-(2-
- 620 Phenoxyphenyl) methane sulfonamide. Ind. Eng. Chem. Res. 45, 8014–8023.
- 621 https://doi.org/10.1021/ie060262v
- 622 Makhubela, B.C.E., Darkwa, J., 2018. The role of noble metal catalysts in conversion of biomass
- and bio-derived intermediates to fuels and chemicals. Johnson Matthey Technology Review 62,

- 624 4–31. https://doi.org/10.1595/205651317X696261
- Marco, E., Cuartielles, S., Peña, J.A., Santamaria, J., 2000. Simulation of the decomposition of
 di-cumyl peroxide in an ARSST unit. Thermochim. Acta 362, 49–58.
 https://doi.org/10.1016/S0040-6031(00)00587-6
- Mellmer, M.A., Alonso, D.M., Luterbacher, J.S., Gallo, J.M.R., Dumesic, J.A., 2014. Effects of
- γ -valerolactone in hydrolysis of lignocellulosic biomass to monosaccharides. Green Chem. 16,
- 630 4659–4662. https://doi.org/10.1039/C4GC01768D
- 631 Negahdar, L., Al-Shaal, M.G., Holzhäuser, F.J., Palkovits, R., 2017. Kinetic analysis of the
- 632 catalytic hydrogenation of alkyl levulinates to γ -valerolactone. Chem. Eng. Sci. 158, 545–551.
- 633 https://doi.org/10.1016/j.ces.2016.11.007
- Peng, L., Lin, L., Zhang, J., Shi, J., Liu, S., 2011. Solid acid catalyzed glucose conversion to ethyl
- 635 levulinate. Appl. Catal. A-Gen. 397, 259–265. https://doi.org/10.1016/j.apcata.2011.03.008
- 636 Pérez-Sena, W.Y., Salmi, T., Estel, L., Leveneur, S., 2020. Thermal risk assessment for the
- 637 epoxidation of linseed oil by classical Prisleschajew epoxidation and by direct epoxidation by
- 638 H₂O₂ on alumina. J. Therm. Anal. Calorim. 140, 673–684. https://doi.org/10.1007/s10973-019-
- 639 08894-2
- 640 Piskun, A.S., van de Bovenkamp, H.H., Rasrendra, C.B., Winkelman, J.G.M., Heeres, H.J., 2016.
- 641 Kinetic modeling of levulinic acid hydrogenation to γ -valerolactone in water using a carbon
- 642
 supported
 Ru
 catalyst.
 Appl.
 Catal.
 A-Gen.
 525,
 158–167.

 643
 https://doi.org/10.1016/j.apcata.2016.06.033

 <
- 644 Pokorný, V., Štejfa, V., Fulem, M., Červinka, C., Růžička, K., 2017. Vapor pressures and
- thermophysical properties of ethylene carbonate, propylene carbonate, γ -valerolactone, and γ -
- 646 butyrolactone. J. Chem. Eng. Data 62, 4174–4186. https://doi.org/10.1021/acs.jced.7b00578
- 647 Protsenko, I.I., Nikoshvili, L.Zh., Matveeva, V.G., Sulman, E.M., 2020. Kinetic modelling of
- 648 levulinic acid hydrogenation over ru-containing polymeric catalyst. Top. Catal. 63, 243–253.

- 649 https://doi.org/10.1007/s11244-020-01223-0
- 650 Pulidindi, I.N., Kim, T.H., 2018. Conversion of levulinic acid from various herbaceous biomass
- species using hydrochloric acid and effects of particle size and delignification. Energies 11, 621.
- 652 https://doi.org/10.3390/en11030621
- 653 Qi, L., Horváth, I.T., 2012. Catalytic conversion of fructose to γ-valerolactone in γ-valerolactone.
- 654 ACS Catal. 2, 2247–2249. https://doi.org/10.1021/cs300428f
- Rodenas, Y., Mariscal, R., Fierro, J.L.G., Alonso, D.M., Dumesic, J.A., Granados, M.L., 2018.
- 656 Improving the production of maleic acid from biomass: TS-1 catalysed aqueous phase oxidation
- of furfural in the presence of γ-valerolactone. Green Chem. 20, 2845–2856.
 https://doi.org/10.1039/C8GC00857D
- 659 Saha, N., Al-Muhannadi, R., Al-Mohannadi, A., Véchot, L.N., Castier, M., 2018. Is it the time to
- 660 say bye to the φ-factor? Process Saf. Environ. 113, 193–203.
 661 https://doi.org/10.1016/j.psep.2017.10.009
- 662 Sempere, J., Nomen, R., Serra, R., Cardillo, P., 1997. Thermal hazard assessment using closed-
- 663 cell adiabatic calorimetry. J. Loss Prevent. Proc. 10, 55–62. https://doi.org/10.1016/S0950664 4230(96)00035-6
- 665 Sener, C., Motagamwala, A.H., Alonso, D.M., Dumesic, J.A., 2018. Enhanced furfural yields
- from xylose dehydration in the γ -valerolactone/water solvent system at elevated temperatures.
- 667 ChemSusChem 11, 2321–2331. https://doi.org/10.1002/cssc.201800730
- 668 Serrano-Ruiz, J.C., Wang, D., Dumesic, J.A., 2010. Catalytic upgrading of levulinic acid to 5-
- 669 nonanone. Green Chem. 12, 574–577. https://doi.org/10.1039/B923907C
- 670 Shen, Y., Zhu, W., Papadaki, M., Mannan, M.S., Mashuga, C.V., Cheng, Z., 2019. Thermal
- 671 decomposition of solid benzoyl peroxide using advanced reactive system screening tool: effect of
- 672 concentration, confinement and selected acids and bases. J. Loss Prevent. Proc. 60, 28–34.
- 673 https://doi.org/10.1016/j.jlp.2019.04.001

- 674 Sikorska, D., Macegoniuk, S., Łaszkiewicz, E., Sikorski, P., 2020. Energy crops in urban parks
- as a promising alternative to traditional lawns Perceptions and a cost-benefit analysis. Urban
- 676 For. Urban Gree. 49, 126579. https://doi.org/10.1016/j.ufug.2019.126579
- 677 Singh, J., 1993. Reliable scale-up of thermal hazards data using the PHI-TEC II calorimeter.
- 678 Thermochim. Acta 226, 211–220. https://doi.org/10.1016/0040-6031(93)80222-V
- 679 Soland, M., Steimer, N., Walter, G., 2013. Local acceptance of existing biogas plants in
- 680 Switzerland. Energy Policy 61, 802–810. https://doi.org/10.1016/j.enpol.2013.06.111
- Stoessel, F., 2008. Thermal safety of chemical processes, in:Wiley-VCH Verlag GmbH & Co,
 Weinheim.
- Sun, Y., Ni, L., Papadaki, M., Zhu, W., Jiang, J., Mashuga, C., Wilhite, B., Mannan, M.S., 2019.
- 684 Process hazard evaluation for catalytic oxidation of 2-octanol with hydrogen peroxide using
- 685 calorimetry techniques. Chem. Eng. J. 378, 122018. https://doi.org/10.1016/j.cej.2019.122018
- Tang, W., Sarvestani, M., Wei, X., Nummy, L.J., Patel, N., Narayanan, B., Byrne, D., Lee, H.,
- 687 Yee, N.K., Senanayake, C.H., 2009. Formation of 2-trifluoromethylphenyl grignard reagent via
- 688 magnesium-halogen exchange: Process safety evaluation and concentration effect. Org. Process
- 689 Res. Dev. 13, 1426–1430. https://doi.org/10.1021/op900040y
- Tang, X., Chen, H., Hu, L., Hao, W., Sun, Y., Zeng, X., Lin, L., Liu, S., 2014. Conversion of
- biomass to γ -valerolactone by catalytic transfer hydrogenation of ethyl levulinate over metal
- 692 hydroxides. Appl. Catal. B: Environ. 147, 827–834. https://doi.org/10.1016/j.apcatb.2013.10.021
- 693 Tanwongwan, W., Eiad-ua, A., Kraithong, W., Viriya-empikul, N., Suttisintong, K., Klamchuen,
- A., Kasamechonchung, P., Khemthong, P., Faungnawakij, K., Kuboon, S., 2019. Simultaneous
- activation of copper mixed metal oxide catalysts in alcohols for gamma-valerolactone production
- 696 from methyl levulinate. Appl. Catal. A: Gen. 579, 91–98.
 697 https://doi.org/10.1016/j.apcata.2019.04.011
- Tseng, J.-M., Lin, J.-Z., Lee, C.-C., Lin, C.-P., 2012. Prediction of TMCH thermal hazard with

- various calorimetric tests by green thermal analysis technology. AIChE J. 58, 3792-3798. 699 https://doi.org/10.1002/aic.13745 700
- Tukacs, J.M., Fridrich, B., Dibó, G., Székely, E., Mika, L.T., 2015. Direct asymmetric reduction 701
- of levulinic acid to gamma-valerolactone: synthesis of a chiral platform molecule. Green Chem. 702
- 17, 5189–5195. https://doi.org/10.1039/C5GC01099C 703
- Upham, P., Shackley, S., 2007. Local public opinion of a proposed 21.5MW(e) biomass gasifier 704
- 705 in Devon: Questionnaire survey results. **Biomass** Bioenerg. 31, 433-441. https://doi.org/10.1016/j.biombioe.2007.01.017 706
- 707 Valdes, O.R., Moreno, V.C., Waldram, S., Véchot, L., Mannan, M.S., 2016. Runaway decomposition of dicumyl peroxide by open cell adiabatic testing at different initial conditions. 708
- Process Saf. Environ. 102, 251–262. https://doi.org/10.1016/j.psep.2016.03.021
- 710 Veedhi, S., Mishra, V., Kulkarni, S., Gorthi, R., 2014. Incident investigation on thermal instability
- of an intermediate using adiabatic calorimeter. J. Therm. Anal. Calorim. 115, 909-914. 711
- https://doi.org/10.1007/s10973-013-3327-5 712

- 713 Veedhi, S., Sawant, A., 2013. Designing a safer process for the reaction of TFA with sodium
- borohydride in THF by calorimetric technique. J. Therm. Anal. Calorim. 111, 1093-1097. 714
- https://doi.org/10.1007/s10973-012-2514-0 715
- Vernières-Hassimi, L., Dakkoune, A., Abdelouahed, L., Estel, L., Leveneur, S., 2017. Zero-order 716
- 717 versus intrinsic kinetics for the determination of the time to maximum rate under adiabatic
- 718 conditions (TMR_{ad}): Application to the decomposition of hydrogen peroxide. Ind. Eng. Chem.
- Res. 56, 13040-13049. https://doi.org/10.1021/acs.iecr.7b01291 719
- Wang, J., Mannan, M.S., Wilhite, B.A., 2020. Integrated thermodynamic and kinetic model of 720
- 721 homogeneous catalytic N-oxidation AIChE J. 66, e16875. processes. https://doi.org/10.1002/aic.16875 722
- Wang, Y., Cipolletta, M., Vernières-Hassimi, L., Casson-Moreno, V., Leveneur, S., 2019. 723

- Application of the concept of Linear Free Energy Relationships to the hydrogenation of levulinic
 acid and its corresponding esters. Chem. Eng. J. 374, 822–831.
 https://doi.org/10.1016/j.cej.2019.05.218
- 727 Wang, Y., Vernières-Hassimi, L., Casson-Moreno, V., Hébert, J.-P., Leveneur, S., 2018. Thermal
- risk assessment of levulinic acid hydrogenation to γ -valerolactone. Org. Process Res. Dev. 22,
- 729 1092–1100. https://doi.org/10.1021/acs.oprd.8b00122
- Wang, Z., Cao, D., Xu, Z., Wang, J., Chen, L., 2020. Thermal safety study on the synthesis of
- 731 HMX by nitrourea method. Process Saf. Environ. 137, 282–288.
 732 https://doi.org/10.1016/j.psep.2020.02.013
- 733 Wettstein, S.G., Alonso, D.M., Chong, Y., Dumesic, J.A., 2012. Production of levulinic acid and
- 734 gamma-valerolactone (GVL) from cellulose using GVL as a solvent in biphasic systems. Energy

735 Environ. Sci. 5, 8199–8203. https://doi.org/10.1039/C2EE22111J

- 736 Wojciechowska, J., Jędrzejczyk, M., Grams, J., Keller, N., Ruppert, A.M., 2019. Enhanced
- production of γ -valerolactone with an internal source of hydrogen on Ca-modified TiO₂ supported
- 738 Ru catalysts. ChemSusChem 12, 639–650. <u>https://doi.org/10.1002/cssc.201801974</u>
- Wong, J.T., 2012. Technological, commercial, organizational, and social uncertainties of a novel
- 740 process for vanillin production from lignin. https://core.ac.uk/download/pdf/56377175.pdf
- 741 (accessed 3 July 2020)
- 742 Wright, W.R.H., Palkovits, R., 2012. Development of heterogeneous catalysts for the conversion
- 743 of levulinic acid to γ-valerolactone. ChemSusChem 5, 1657–1667.
 744 https://doi.org/10.1002/cssc.201200111
- 745 Wu, S.-H., Wang, Y.-W., Wu, T.-C., Hu, W.-N., Shu, C.-M., 2008. Evaluation of thermal hazards
- 746 for dicumyl peroxide by DSC and VSP2. J. Therm. Anal. Calorim. 93, 189-194.
- 747 https://doi.org/10.1007/s10973-007-8874-1
- 748 Wu, X., Fu, J., Lu, X., 2012. One-pot preparation of methyl levulinate from catalytic alcoholysis

- 749 of cellulose in near-critical methanol. Carbohydr. Res. 358, 37–39.
 750 https://doi.org/10.1016/j.carres.2012.07.002
- 751 Yan, K., Yang, Y., Chai, J., Lu, Y., 2015. Catalytic reactions of gamma-valerolactone: A platform
- 752 to fuels and value-added chemicals. Appl. Catal. B: Environ. 179, 292–304.
- 753 https://doi.org/10.1016/j.apcatb.2015.04.030
- 754 Zhang, Y., Chung, Y.-H., Liu, S.-H., Shu, C.-M., Jiang, J.-C., 2017. Analysis of thermal hazards
- of O,O-dimethylphosphoramidothioate by DSC, TG, VSP2, and GC/MS. Thermochim. Acta 652,
- 756 69–76. https://doi.org/10.1016/j.tca.2017.03.014
- 757 Zheng, J.L., Wärnå, J., Salmi, T., Burel, F., Taouk, B., Leveneur, S., 2016. Kinetic modeling
- strategy for an exothermic multiphase reactor system: Application to vegetable oils epoxidation
- vising Prileschajew method. AIChE J. 62, 726–741. https://doi.org/10.1002/aic.15037
- 760 Zoellner, J., Schweizer-Ries, P., Wemheuer, C., 2008. Public acceptance of renewable energies:
- 761 Results from case studies in Germany. Energy Policy, Transition towards Sustainable Energy
- 762 Systems 36, 4136–4141. https://doi.org/10.1016/j.enpol.2008.06.026