

### Combining adverse factors to build a new 3-hit model of schizophrenia

Solenn Percelay, Valentine Bouët, Thomas Freret, Michel Boulouard

#### ► To cite this version:

Solenn Percelay, Valentine Bouët, Thomas Freret, Michel Boulouard. Combining adverse factors to build a new 3-hit model of schizophrenia. XXIIème journées de l'Ecole Doctorale normande de Biologie Intégrétive, Santé, Environnement, Mar 2019, Caen, France. , 2019. hal-02135476

#### HAL Id: hal-02135476 https://normandie-univ.hal.science/hal-02135476v1

Submitted on 21 May 2019  $\,$ 

**HAL** is a multi-disciplinary open access archive for the deposit and dissemination of scientific research documents, whether they are published or not. The documents may come from teaching and research institutions in France or abroad, or from public or private research centers. L'archive ouverte pluridisciplinaire **HAL**, est destinée au dépôt et à la diffusion de documents scientifiques de niveau recherche, publiés ou non, émanant des établissements d'enseignement et de recherche français ou étrangers, des laboratoires publics ou privés.



NORMANDIE

# Combining adverse factors to build a new 3-hit model of schizophrenia



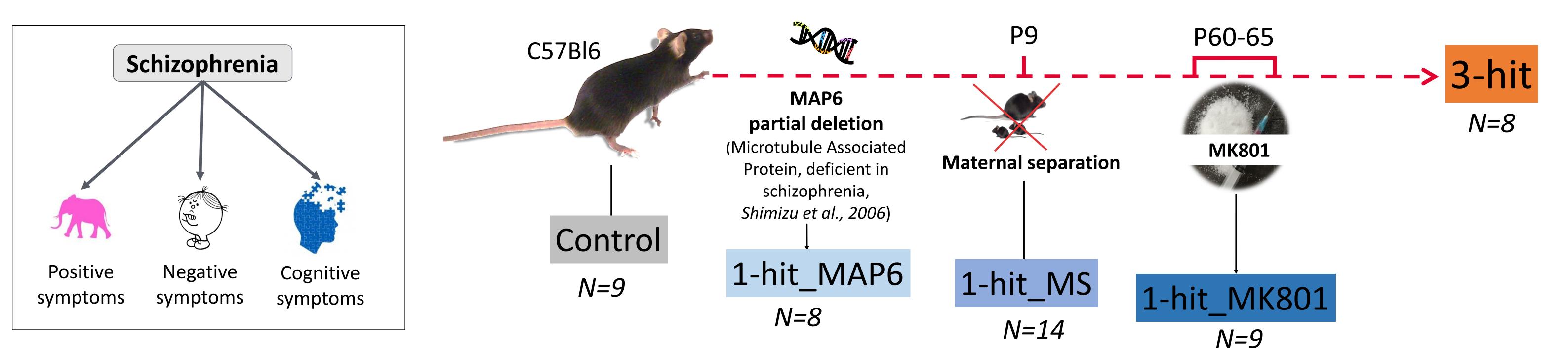
Solenn Percelay, Valentine Bouet, Thomas Freret, Michel Boulouard



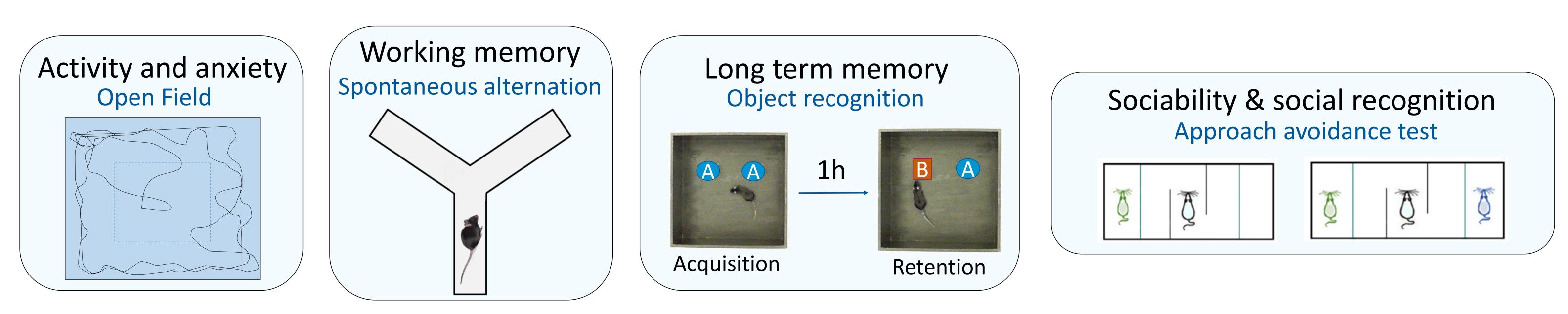
Contact : solenn.percelay@unicaen.fr

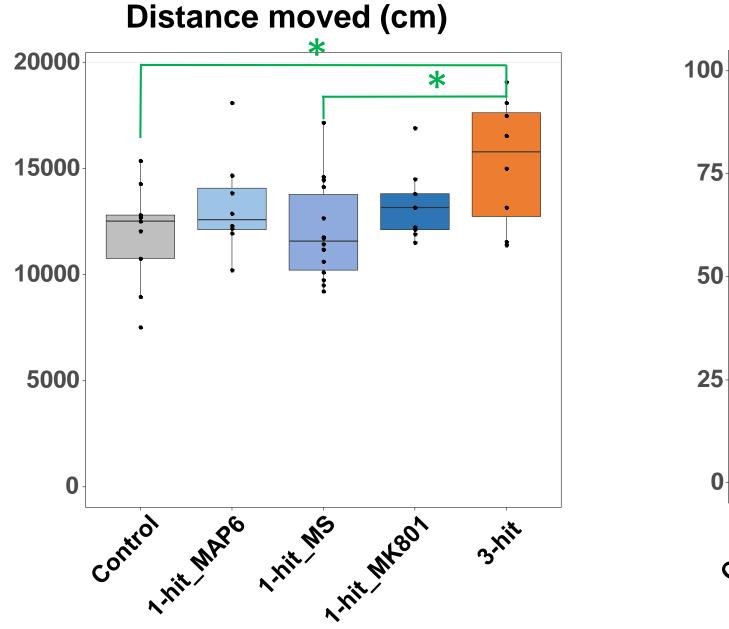
# Introduction

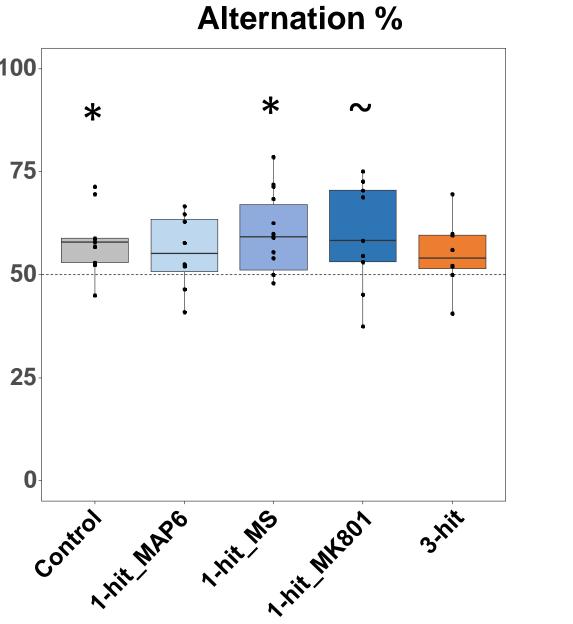
Schizophrenia is a disabling psychiatric disease found in approximately 1% of the population, with an unknown etiology. Currently patients are treated with antipsychotic drugs, which are only symptomatic and not curative. Unfortunately, these treatments do not cover the entirety of symptoms and are inefficient in 30 % of patients (*Millan et al., 2016*). Moreover, antipsychotics treatments can even worsen cognitive symptoms. In this context, we are developing a mouse model of schizophrenia based on three factors (3-hit), which take into account the multifactorial nature of this pathology (*Ellenbroek et al., 2003*). A behavioral exploration was performed, then, density of parvalbumin-positive neurons was measured *via* immunohistochemistry (*Lewis et al., 2012*).



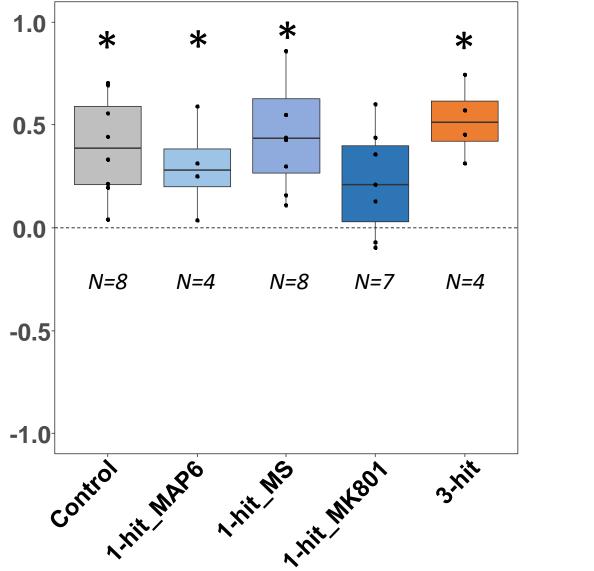
## Results

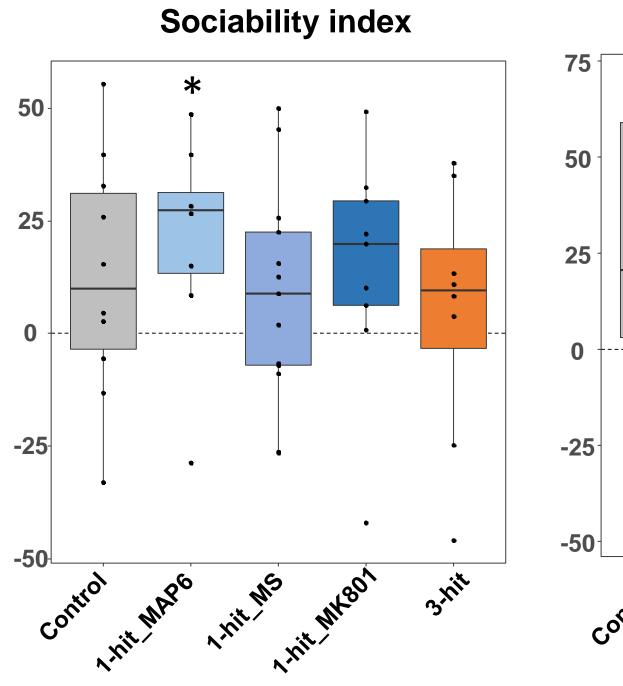




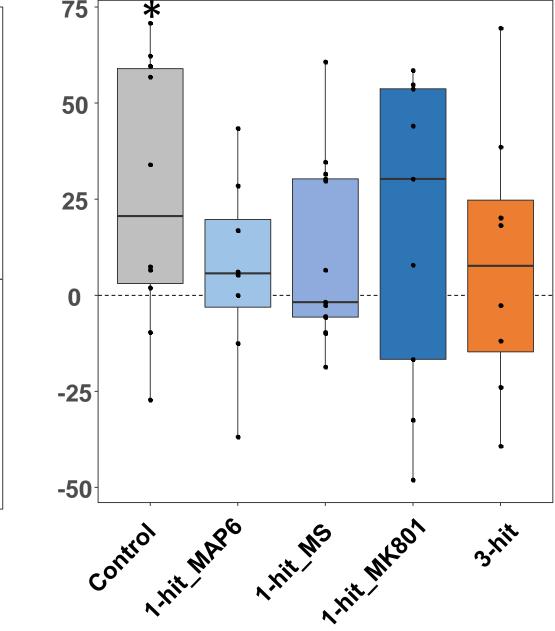








Social recognition index



#### Anova \*: p<0,05

T test with comparison to reference value \*: p<0,05; ~:0,05<p<0,1

## **Discussion and conclusion**

Our first results showed that each factor, taken separately (1-hit), induced behavioral impairments: MAP6 partial deletion impairs working memory; maternal separation impairs social recognition, and MK801 induces deficits in all tests. The 3-hit group showed an increase of locomotor activity (positive-like symptoms), alteration of working memory and of social recognition performances. These behavioral results are encouraging for the development of a new schizophrenia model. Indeed, construct validity is relevant, taken into account the multifactorial nature of this pathology. Face validity is interesting, notably given alteration of cognitive functions. Ongoing immunochemistry study will give possible mechanisms involved.

Ellenbroek et al. (2003). Behavioural pharmacology. Lewis, D. A. et al. (2012). Trends in neurosciences. Millan et al. (2016). Nature reviews Drug discovery. Shimizu et al. (2006). Schizophrenia research.